A Relational Analysis:

How Three Different Method Books Teach K-5 Elementary School Teachers to Use

Music and Song in the Classroom

By: Jessica Nasca

A thesis presented to the Honors College of Middle Tennessee State University in partial fulfillment of the requirements for graduation from the University Honors College.

Spring 2021

### A Relational Analysis: How Three Different Method Books Teach K-5 Elementary School Teachers to Use Music and Song in the Classroom

by Jessica Nasca

APPROVED:

Dr. Jamila L. McWhirter, Thesis Director Professor, School of Music

Dr. John Vile, Thesis Committee Chair Dean, University Honors College

© Copyright by Jessica Nasca 2021 ALL RIGHTS RESERVED

### ACKNOWLEDGEMENTS

I would first and foremost like to acknowledge and thank my thesis advisor, Jamila McWhirter. Without her I feel that I would have given up on this long ago. Not only did she encourage me to continue but helped me throughout this entire process making sure I completely understood how the thesis process worked. Second, I would like to thank my parents for teaching me that if there is a job worth doing it is worth doing right and to never give up. Without them I would not be where I am today. Lastly, I would like to thank the Honors College for allowing me the opportunity of completing an undergraduate thesis. Not only has this opportunity helped prepare me for graduate school, but it has also pushed me to become a better writer and researcher.

### ABSTRACT

The purpose of this study was to analyze the content of three elementary music method books used in preparing K-5 pre-service and in-service teachers to integrate music and song into their future classrooms. This study focused on the common themes found within the three texts to determine similarities and differences of how songs can be implemented into the elementary classroom. A review of related literature was used to formulate categories for examination, which included types of songs, activities, teaching strategies, lesson plans, and teaching students with exceptionalities. Data was collected and categorized according to these themes. From these data, pre-service and in-service K-5 teachers may learn what skills they will need to effectively implement song use in the elementary classroom and which songs are commonly incorporated in elementary teaching. Suggestions for future research are also included.

Copyright i
Acknowledgements ii
Abstract iii
Table of Contents ix
List of Figures xi
Symbols/Abbreviations xii
List of Terms xiii
Introduction 1
Review of Related Literature 1
Thesis Statement
Method
Definitions and Limitations7
Results
Types of Songs Related to Integrative Categories and Activities9
Strategies11
Lesson Plans
Students with Exceptionalities14
Reported Benefits of Song Use in the General K-5 Classroom
Discussion
Types of Songs Related to Integrative Categories and Activities 20
Strategies
Lesson Plans 22

## **Table of Contents**

Students with Exceptionalities	23
Reported Benefits of Song Use in the General K-5 Classroom	24
Conclusions	25
References	27
Appendices	29
Appendix A	29
Appendix B	43
Appendix C	52
Appendix D	56

# List of Figures

Figure 1: Modifications Chart 1	. 15
Figure 2: Modifications Chart 2	. 16

### **List of Abbreviations**

- TNSS Tennessee State Standards
- UDL Universal Design for Learning
- **LRE** Least Restrictive Environment
- FAPE- Free and Public Education
- **IDEA-** Individuals with Disabilities Act
- **IEP** Individualized Education Plan
- ASD Autism Spectrum Disorder

### **List of Terms**

**Neuroeducation -** An emerging scientific field that brings together researchers in cognitive development neuroscience, cognitive neuroscience, educational psychology, and more.

**Laterization** - The idea that the brain is separated into two separate parts of the brain that are delegated to two different types of thinking.

**Standards -** A set of detailed skills and knowledge that a student should know or be able to do by the end of the year. They also act as a guide for teachers when making lesson plans.

**Lesson Plan -** A detailed plan of action that a teacher presents and follows during a lesson or activity.

**Musical Form -** A structure of a musical piece; for this study, this also includes thematic material.

Gifted Students - These are students who often perform above grade level.

**Students with Disabilities** – These are any student with a physical or mental impairment that limits or hinders their one or more major life activities.

**Hearing Impairments** – This is an impairment in hearing, permanent or not, that affects a student's educational performance or development.

**Visual Impairments -** This is an impairment in vision, permanent or not, that affects a student's educational performance or development.

**Student with Exceptionalities -** This is an umbrella term for students with special needs, disabilities, and who are gifted.

### Introduction

Imagine walking into class one day only to have one's teacher say, "Here are 24 new words, 6 formulas, 12 science methods, 49 grammar rules, and several dozen historical figures one must memorize for the big final exam." When one is tasked with having to memorize something for a test or job, what is the first method that comes to mind? Is it to memorize the content through repetition, make an anagram, or write/say it three times until eventually, one remembers? Has one ever thought about taking into consideration a musical approach to memorization and learning? The act of learning the ABCs, 50 states, and planets all have one thing in common when it comes to memorization and learning. Each of these topics has either one or more songs that are used in schools across the United States to help children learn and memorize the different topics.

### **Review of Related Literature**

The use of songs for learning and memorization in elementary classrooms is similar to Glenn Davis' position in the article, *Songs in the Young Learner Classroom: A Critical Review of Evidence*. Davis states that learning with songs is a "common feature of young learners' classrooms," (Glenn, 2017). Davis reports, that of 4,696 ESL teachers, 66.9% have reported the use of songs in their curriculum, making the use of songs in the classroom a universal tool that transcends language barriers (Glenn, 2017, p. 445). This use of songs, according to Davis and several other researchers, has allowed for learning to become an enjoyable and productive experience for the majority of students.

The idea of using songs to make learning easy and fun has been used for decades. Math, English, reading, writing, science, history, greetings, social skills, and more have

been taught with songs, for hundreds of years. An example of a song that have been used to make learning enjoyable, is *Twinkle Twinkle Little Star*, which can be found being sung by Preschoolers and Kindergarteners learn their ABCs. Other examples include *I've Got a Bear that Doesn't Share* and *How to Count to 100*. Older children sing songs to learn multiplication tables, nations, planets, how to pass a bill in Congress, the 50 states, and more.

One of the reasons why song use in the classroom is so productive, can be explained by looking at the research of Gregory Crowther from the Department of Medicine at the University of Washington. Crowther describes the use of songs when teaching as mnemonic devices that seem to increase memorability (Crowther, 2011). This increase in memorability through teaching with songs has only been reinforced further as the study of music neuroscience and neuroeducation has slowly gained the interest of researchers in the last several decades. Through personal observation, I have seen the benefits of these mnemonic devices firsthand. In my time spent in classrooms and working at a daycare that promotes learning through music, I have noticed the effectiveness of the use of songs in teaching. Song use prompts a memory boost in children's learning, long-term memory recall, and engagement in lessons. Also, I have noticed a quicker recall response time and greater interest in things often found to be more challenging for young students, such as counting, letter recognition, phonics, and names of the days of the week.

According to Laurie Curtis and Jana Fallin, in the article *Neuroeducation and Music: Collaboration for Student Success,* this multisensory mnemonic instruction of songs in classrooms allows for the use of "multiple senses at one time and provides the

brain with multiple ways of 'knowing' something" (Curtis and Fallin, 2014, p. 54). For example, when remembering lyrics or a tune one has not heard in a long time, one's longterm memory recall pathway in one brain has been activated through a multisensory outlet allowing you to recall the song from long ago without much difficulty. Songs can promote long-term memory, recall, and engaged learning in an individual or group of people without them even knowing. Imagine this same firing of pathways happening in children as they learn concepts like how a bill is passed through Congress or the names of the 50 states. Once the children have heard or sung the song more than once, a series of pathways are created linking the song to their memory banks, allowing for the topic of the song to become easier to remember, recall, and learn with ease.

The use of songs to promote learning in a classroom is quite successful when understood and acted upon by one or more of Curtis' and Fallin's (2014) proposed "successful collaboration" methods. Their recommendations include:

"1. Neuroscience findings about the critical importance of music's connection to increased learning must be shared with teachers, administrators, and community members...2. Music teachers and classroom teachers should engage in purposeful sharing and dialogue regarding music and core teaching standards...3. School leaders should facilitate collaborative, interdisciplinary planning for music teachers and grade-level teachers...4. Connections within curricula should be made explicit to students." (p. 55-56)

By understanding and acting on at least one of these four different ways of proposed successful collaborations in a school or classroom, one will be able to implement the long-term benefits of song instruction in the elementary classroom. These practical use methods of music teacher and classroom teacher collaborations are one of many different ways that allow for this process to be successful.

Another important aspect of why song use in the classroom is so important and successful can be found in the writings of developmental psychologist Jean Piaget. Piaget is one of the many renowned pioneers of childhood development whose philosophies have been used to prepare teachers to understand the developmental stages of a child's. His philosophies have also been used by teachers to develop teaching methods that promote successful learning in students. Piaget's influence has also been substantial in the area of music education as well as the field of education in general. Piaget's philosophy is based upon the concept of multisensory learning. Piaget focused on how a child thinks rather than what a child thinks. This multisensory approach to learning coincides with the use of song and movement as an effective way to teach content based on how children think.

Another important aspect of successful teaching is the use of educational strategies. There are many strategies that teachers use to create success for their students. There are several universal methods that should be highlighted before one can understand successful song integration. These universal methods include student-directed/centered, teacher-directed/centered, learn-by-teaching, think-pair-share, blended instruction, inquiry-based learning, game-based learning, kinesthetic learning, flipped learning, expeditionary learning, and the universal design for learning. Each of these methods of teaching is considered an umbrella method, or methods that can be used by a teacher in any subject. The first three methods, student-directed/centered, teacher-directed/centered, and learn-by-teaching, often work intermittently with each other and the other methods. While other methods mentioned, tend to be single-use or minority use methods that have been adapted by teachers over the years. Student-directed means that the students direct

inadvertently or advertently how the lesson proceeds. Teacher-directed is when the teacher is fully in control of all aspects of learning. The teacher-directed method is now mostly seen in the classrooms of older students that are based more on teacher lecturing, but still does sometimes appear in the elementary classroom (Yasin eta, 2019).

The learn-by-teaching method is often used in presentations. This method has the students research a topic and present their findings to the class, teaching the class about what they discover (Tomilson, 2014). The method think-pair-share is often used to check understanding or used as a review by teachers. It consists of having students solve a problem by themselves, then pair up and share their results with another classmate (Carbone, 1998).

Blended instruction is a method of instruction that relies on a combination of online e-learning and in-person instruction. This has been a method used heavily by teachers since the beginning of the COVID-19 pandemic. Flipped instruction is a type of blended instruction that relies on students completing homework that relates to real-life problems discussed in class. Inquiry-based learning is a type of student-directed learning where the teacher guides the students through problems, data analysis, and a series of questions that the students must answer. This is different from teacher-directed learning, as the teacher is not telling the students the answers but asking guiding questions that will lead students to the correct answer on their own (Tomilson 2014).

Game-based learning is learning by playing games or completing multisensory engaging activities. An example of this would be using Kahoot to review before an exam. The Kinesthetic learning method can go hand in hand with the game-based learning method as it is a method based on physical movement (Plass eta, 2015).

Expeditionary learning is one of the newest teaching methods that strive to make students accountable, comfortable, and engaged personally in their learning. The universal design for learning is a learning style that relies on making all opportunities in the classroom accessible to everyone, including curriculum, instruction, and classroom layout. The universal learning design takes into account individual students' abilities, background, language, physical limitations, and disabilities when creating lessons. It often consists of many individual modifications made so that students may thrive to the best of their ability. Overall, it is important to be able to recognize and understand these teaching styles and methods, in order to understand how to successfully integrate songs into lessons (Tomilson 2014).

When one add songs to these strategies and methods, a higher level of classroom engagement is more likely to occur. An example of this can be found in a research study completed by graduate student Sandra K. Thares at the University of Wisconsin-Stout. In this study, Thares looked at how to properly use music and songs in the classroom to teach reading. She found that student phonological awareness was built and promoted best through experiences where students were "listening to, memorizing, and playing with the sounds in songs and rhymes" (Thares, 2010, p. 5). By having students learn phonological awareness through listening, memorization, and playing, the students were able to become literacy fluent faster than in classrooms where music was not used. Another example, on how to properly use songs in the classroom can be found in an article by Gretchen L. Johnson and R. Jill Edelson. In this article, Johnson and Edelson explain how students can use songs to count and clap syllables of words and names, making the song a cross-curricular use between math and reading depending on the grade level. In order to use these activities with songs properly, teachers need to think creatively, choose wisely, and plan effectively. When teachers successfully do this, song use in the classroom can be correctly and effectively used to engage students.

### **Thesis Statement**

The purpose of this study was to analyze the content of three elementary music method books used in preparing K-5 pre-service and in-service teachers to integrate music and song into their future classrooms. This study focused on the common themes found within the three texts to determine similarities and differences of how songs can be implemented into the elementary classroom.

#### Method

This study was designed to investigate three different elementary method books utilized in preparing pre-service and in-service K-5 general classroom teachers. The procedures of this study are consistent with the method of content analysis to identify patterns in a series of different texts. They are from various years, gaining insight into how K-5 general classroom teachers have been taught with regards to incorporating music and song. The text will be analyzed in regard to five categories: types of songs and integrative categories and activities, strategies, lesson plans, students with exceptionalities, and reported benefits of song use in the general K-5 classroom.

### **Definitions and Limitations**

Guidance is given with regards to the Tennessee State Standards for elementary schools, how to read these standards, lesson plan examples of how the songs discussed within the text were used, and a table of categorized activity examples in which the songs discussed were used. Standards are guidebooks for teachers. They tell teachers what students should learn and know by the end of the year. Standards are divided into categories by grade, subject, domain, unit, and number. Each subject area has its own set of domains that are unique to its subject area. For a complete list of how standards are broken down, the specific domains, and what standards the state of Tennessee is required to teach, see Appendix B.

It is necessary to define neuroeducation for the purpose of this study fully to understand the effects of song use on the brain. The meaning of neuroeducation in this study is the study of the activities that occur in the brain when learning. This is important as neuroeducation is the reason one is able to understand how songs used in classrooms can promote long-term memory and recall.

As it is important to define standards, it is also important to define lesson plans. A lesson plan is a set of instructions consisting of grade, time length, modifications, objectives, instruction steps, questions, materials, and other aspects to teach a standard. Lesson plans are created by the teacher and are adapted each year to fit the needs of the students in the classroom. Lesson plans show how a teacher plans to use materials such as songs in their classroom. To see completed examples of lesson plans that use songs found during the content analysis, see Appendix C.

The final word that is important to define when talking about music and songs in the classroom is form. The musical definition of form is the structure of a musical composition. This is important to define, as form has many meanings and the meaning here should be well defined. In this study form in music is related to the theme or story behind the musical composition or song. Lastly, there is the limitation that only three elementary music for non-majors method books were examined.

### Results

The three text that were chosen to be analyzed are texts that have or are currently being used by higher education establishments in the U.S.A. to teach pre-service and inservice teachers how to integrate music into the average K-5 classroom. Within the three texts, *Integrating Music into the Elementary Classroom 8th edition* by William M. Anderson and Joy E. Lawrence; *Music Every Day Transforming the Elementary Classroom* by Carol P. Richardson and Betty W. Atterbury; and *Teaching Elementary Music Integrative Strategies between Music and Other Subjects* by Nicole R. Robinson, Suzanne N. Hall, and Fred P. Spano, it was observed that the songs presented were broken down into several different categories. Each text had its own classification on what songs were appropriate for what use and how to use them. Each of the three texts also provided their own song list and ways to use the songs that had some similarities and differences throughout the text. These similarities and differences will be discussed through this section starting with looking at the integrative subjects and types of activities presented. To see each text's completed list of songs, please refer to Appendix A.

### **Types of Songs Related to Integrative Categories and Activities**

When it comes to types of song and activities presented within the three texts, this section compares the number of activities and songs to integrative activities and songs presented throughout the three texts. Based on how many integrative activities and songs were presented, each book will be assigned first, second, and third placement.

### **Richard and Atterbury**

The text by Richard and Atterbury (2001) had the least amount of non-music subjects represented among the three texts. With only two integrative subjects, social studies and language arts, this text also had the least amount of integrative activities presented as well. With a total ratio of integrative activities to activities being 19:59, this text barely comes in second place with 32.2% of integrated activities presented. The majority of these activities, the other 67.8%, are geared towards understanding musical teachings not integrating music and song into the average K-5 classroom. An example of how the songs are used in this text can be found on pages 87 and 347 with the song *Twinkle Little Star.* On page 87 it is used to teach primary students how to sing, and on page 347 the song is used to teach older students how to use a recorder. Neither of the activities presented with the song included how to integrate the song into the general K-5 classroom.

### Robertson, Hall, and Spano

On the contrary to the Richard and Atterbury text, the text by Robertson, Hall and Spano (2010) contains the most amount of non-music subjects among the three texts. This text represents not only social studies and language arts, but, reading, writing, science, physical activity/P.E., and mathematics. With a total of eight integrative subjects, it also houses the most integrative activities from which pre-service and inservice teachers can choose. With a total ratio of integrative activities to activities presented within this text being 34:47, it puts this text in first place in integrative activities in this text were solely presented for the purpose of song integration in the general K-5 classroom. An example can be found on page 194 in an activity where students use the

tune of *Twinkle Twinkle Little Star*, to create a new song that fits the same rhyming pattern as *Twinkle Twinkle Little Star*, with their weekly vocabulary list. This activity works on students' understanding of writing, literacy, poetry meter, form in music and poetry, rhyme scheme, and checks to see that students possess a contextual understanding of the words that are presented within their vocabulary list that week. Another way this text uses songs in an integrative context can be found by looking at how the song *Five Green Speckled Frogs*, is used to support and reinforce a science lesson about frogs. In this activity, pre-service and in-service teachers use the song in a unidirectional model to check student understanding of a previously taught lesson, by having students answer questions about the frogs after listening to the song. In this example the song is used as a type of assessment for teachers rather than to promote contextual understanding.

### Anderson and Lawrence

The Anderson and Lawrence text (2009) falls right in the middle of the two other books when it comes to integrative subjects with a total of four subjects: social studies, language arts, mathematics, and science. Though this text falls in the middle of the spectrum of cross curricular subjects, when it comes to the number of integrated activities with a total ratio of 18:58, or 31% of activities, it falls in last place. Despite this last place ranking of integrative activities this text presents a multitude of song examples for each activity. An example of this can be seen on pages 313-322 with songs like *Sakura* and *Winter Ravens Sporting Over Water*, which teaches children about Chinese and Japanese culture and how to distinguish between the two. In this example students are tasked with listening and analyzing lyrics that talk about each country's geography and something especially beautiful from each country. Another example can be found throughout the text, using songs to understand the basics of poems with songs like *Firefly* and *We're America's Children*.

### Strategies

Just as each of the texts had activities and subjects that were integrated and not integrated throughout, the three texts also a varied with different teaching strategies and methods for integrating songs into classroom curriculum.

### **Richard and Atterbury**

In this text the authors suggested throughout that as the teacher one should include music and song in your classroom every day so that "your classroom [will be] one where both cognitive and aesthetic growth occur" (Ricardson & Atterbury, p. 6). This text is the only one of the three that does not go in depth on different or specific types of strategies to use music and songs in the general K-5 classroom. Instead, it talks constantly about how, through good and creative planning, one can integrate songs into your already predetermined teaching strategies and lessons.

### Robertson, Hall, and Spano

This text suggested that music instruction and integration needed to happen naturally and emphasized that, when forced, the likelihood of students becoming confused, creating misconceptions, or just simply not understanding the material is heightened. Another strategy presented by this text was to pick a single integrative model for each lesson on which one plans to use songs. The three integrative models presented in this text are: the Unidirectional model, the Bidirectional model, and the Multidirectional model. The Unidirectional model is used to reinforce a specific topic in one subject of a previously taught or current lesson. The Bidirectional model is used to integrate "two or more subjects [that] support and enhance the other through the sharing of common themes, concepts, ideas, or topics" (Robertson, Hall, & Spano, p. 160). The Multidirectional model is when teachers weave together a multitude of several aspects of content from a variety of subjects, that all connect back to one "big idea." According to the text these three models are strategies used to enhance student learning and contextual understanding through integrative models that support the earlier statement about integration happening naturally in a lesson. The final strategy proposed in this text is to use bilateral teaching, a method in which both subjects reciprocally affect each other, to make the transfer of knowledge happen effectively.

### Anderson and Lawrence

This text takes on a similar approach to how in the Robertson, Hall, and Spano text, the teaching strategies opted for a more natural integration approach, following the idea that song progression should flow with students' natural idea process of simple to complex. This text, like the other two, recommended that teachers use songs to make the classroom more engaging and to motivate students. The strategy that sets the Robertson and Lawrence text apart from the other two is that the authors suggested a strategy that was not touched on as much in the other texts: teaching the music and song through movement. This text suggested that teachers integrate music and song in the classroom by using strategies like identifying goals both, long-term and short-term, picking songs that are based on class capabilities, interest, and amount of active participation, using both visual and oral techniques, and using technology.

### **Lesson Plans**

This section takes a look at how the texts presented lesson plans using the presented songs to pre-service and in-service teachers learning how to use music in the general K-5 classroom. By taking a look at how each text presented different types of lesson plans, amount of lesson plans, integrative lesson plans, and ratio of integrative to non-integrative, each book was assigned a 1<sup>st</sup>, 2<sup>nd</sup>, or 3<sup>rd</sup> placement.

### **Richard and Atterbury**

Instead of having numerous completed lesson plan examples, the authors decided to offer activities and ideas for pre-service teachers to in the classroom. Of these activities sixty-nine of the seventy-nine activities, activity ideas, and lesson plans presented in this text strictly focus on music subjects and not integrative examples. This puts this book in last place in terms of strictly integrative lesson plans with only 12.6% of integrative examples.

### Robertson, Hall, and Spano

As previously discussed, this text has the greatest number of integrative subjects and activities between the three texts, but it has the least amount of completed lesson plan examples between the three texts. With a total of only six completed lesson plan examples, one for each major integrative subject category, it puts this text in second place in terms of completed integrative lesson plans.

### Anderson and Lawrence

Though this text came in last place on cross curriculum subjects and integrative activities, it comes in first for completed integrative lesson plans and lesson plan ideas. With a total of 59 completed lesson plans, with 54.2% being integrative, this text has the most completed integrative lesson plans out of all the three texts. This text is also the

only text out of the three to have 3-7 lesson plan ideas, per song presented within the text. When adding completed lesson plans and lesson plan ideas, this text presents a total of 1,242 lesson examples putting it in first place.

#### **Students with Exceptionalities**

This section will take a look at how the authors of these three texts suggest modifying song and music use in the K-5 classroom. The information presented will consist of types of modifications, modification examples, and how many special needs types are represented to determine where each text falls in terms of 1st, 2nd, or 3rd placement.

### **Richard and Atterbury**

In this text, the special needs of gifted learners is not addressed, except when it comes to singing. The text talks about how students who are normally considered to be typical can be considered special needs when it comes to singing and may need tutoring. As it has zero mentions of gifted learners, learners with disabilities, special needs learners that are never typical, modifications, or modification examples, this text falls in last place when it comes to students with exceptionalities.

### Robertson, Hall, and Spano

When it comes to talking about gifted students and students with special needs, this text delves into what it calls "tips for beginning teachers about teaching students with special needs" beginning on page 148 and ending on page 154. With a total of seven informational pages that contain these different tips, Robertson, Hall, and Spano discusses teacher attitude, different disorders, modifications, interventions, and song

integrations using UDL. The first tip presented is that teachers need to familiarize themselves with the student's IEP. The second tip is that teachers need to adjust their attitudes and thinking about any students with autism, from "the autistic child" to "the child with autism" and so forth putting the child before their disability. The third tip is that teachers should use music to promote the LRE making sure that the individual has socially valued roles and activities with typical children on a daily occurrence.

When it comes to modifications in this text the authors have placed them into four categories: music scores, environmental, teachings, and classroom management. This is the only text of the three to provide its readers with a chart listing the different modifications as seen in Figure 1 and Figure 2 from text on pages 150 and 151.

Figure 1:

MODIFICATIONS CHART 1

Maintain structure and routine	
Give and reinforce instructions	Contract of the second
Provide CLEAR expectations for each activity Give immediate feedback	terrer en la provinsione
Reinforce appropriate behavior, address inappropriate behavior	in a boy a main a main a
Jse the mood of the music to help pace the class.	
Aodel positive attitudes	and the state of the
Aultisensory presentation of lesson	
ntroduce new information in small steps	AN DOM DIDION
Limit choices of answers to facilitate success (two are plenty)	and the second
Highly structured activities with concrete/clear expectations Use short sentences and simple vocabulary; give one direction at a time	
Pace class to avoid losing or boring the student	
Feacher modeling	
Picture Prompts	
Minimize distractions in the class	
Peer pairing (i.e., study buddies)	service with 5 strong and
	a test processing a second

Post rules; if the student has a reading disability, post rules with visuals indicating appropriate behavior.
Keep the rehearsal room clean, organized, consistently set-up, minimal distrac- tions.
Create a seating arrangement.
Classroom instruments are out and prepared for a lesson.
Use visuals to communicate information, but be careful of over-stimulating poter tial. Stick to three basic colors that are bright and easily seen from all parts of the room.
Any changes to the environment should be prepared and discussed well in ad- vance with the student(s) (at least two classes prior).
150



MODIFICATIONS CHART 2

Music Score Modifications		
	Record parts with a good instrumental or vocal model for students with visual	
	impairments; translate music into Braille.	
	Rote teaching/learning via modeling.	
	Palassa music	
	Mark/color code the student's score areas of unit. Transpose vocal music to fit child's range (remember some exceptionalities affect	
	and in the startile so the student can see/touch the steady beat (a	
	consistent twopfire well as it leaves a tactile many on the pagety	
	Choose repertoire carefully for successful participation.	
Teaching N	Iodifications	
- corring -	Well-paced classes with quick transitions, shorter teaching events, and a set rou-	
	tine. Short directions that also incorporate score modifications: "Page 6 red part top of the page."	
	i have a second align for singing and playing.	
	Teacher modeling and peer modeling for singling and payting of Adapt instruments for students with physical disabilities, or simplify playing of	
	is shown and a for standante	
	Verbalize and then summarize lesson expectations; use rote teaching, sparingly.	
	Have student(s) repeat instructions back to you.	
	Use a multisensory approach to teaching.	
	and the second	
	Individual teaching or "buddy teaching" (student with exceptionality comes to a	
	lesson with a band/choir/music buddy.)	
	D. is former and expect (munical) concents often.	
	not a size the importance of the class's efforts and each member's contributions	
	Monitor rate of instruction: too fast will lose your students and too slow will ch	
	courage off-task behavior.	
	Employ the use of Picture Exchange Communication Systems (PECs-see refer-	
	ences.)	
Classroom	Management Modifications	
	Visual representation of rules.	
	Seating arrangements and visual representation of them.	
	Have a correct woord or signal for specific students to help self-monitoring.	
	Create your contingency plan beforehand and consistently follow it (be ready for	
	changes to it, too.)	
Classroom	Management Modifications	
	Use a peer mentor or "rehearsal buddy".	
	Meet regularly with special services team and attend IEP meetings.	
	Meet regularly with parents/guardians.	
	Praise, praise, praise, and then praise again!	

For music score modifications the authors of this text suggest rotating teaching models and to make beats visually represented. For teaching modifications, the authors suggest teaching in a way that reinforces and repeats concepts often and to adjust one's teaching to be well paced with quick transitions. For classroom management modifications the text has broken up this section further into physical and social modifications. For physical modifications it suggests using a visual representation of rules and seating arrangements, have a secret word/code for monitoring specific students, and to create and constantly follow a contingency plan. For social classroom management modifications, the text suggests using a peer mentor system, praise, and regular meetings with the student's IEP committee and legal guardians. Overall, this text provides many tips for teaching students with special needs using the UDL method, mixed with integrative methods and modifications but does not, like the Anderson and Lawrence text, address how to handle gifted students putting it in second place.

### Anderson and Lawrence

This contained the most information on using songs in a classroom with gifted students or students with special needs spanning a total of 12 pages. Not only does it go over the government's laws regarding specialized education, but it also goes over how to adapt integrative song use in the classroom for students with physical disabilities, visual impairments, hearing impairments, gifted students, students with cognitive disorders, and students with ASD. At the end of this twelve-page section is a list of websites and organizations that pre-service and in-service teachers could use to successfully integrate song use for these learners. This text puts emphasis on reminding pre-service and inservice teachers to make sure when planning lessons with students that have exceptionalities, that they are following all FAPE, LRE, and IDEA guidelines.

The text also provides suggestions for modifications for several common disabilities and special needs. The first type of disabilities mentioned are physical disabilities. For this, the authors recommend that students are provided ample space for assisted equipment, to place materials at a comfortable height, and to create alternative ways for students to do physical movements such as clapping the syllables in a poem stanza. The second type of disabilities addressed by this text are visual impairments. For this, the authors recommend that teachers fully understand the extent of the impairment, make reading materials larger, keep the physical setup the same or similar, and to use

tactiles, as often as possible. The third type of disabilities addressed are hearing impairments. According to the text, hearing impairments when integrating songs and music to promote memorization can be the most difficult to navigate. The text suggests that teachers use headphones adapted to hearing aids or to find ways in which the child can feel the vibrations of the song. The fourth set of disabilities or special needs addressed are cognitive disorders and ASD. For cognitive disorders and ASD, the text recommends mainly that teachers be observant of how students with these disorders react to music and song use in the classroom. Does it overstimulate them or help them stay focused and learn? The final aspect of the special needs area that this text touches on is gifted students or students who learn quickly and often need to be challenged. For these students it recommended giving them a version of the song being integrated that has advanced vocabulary, so that these students feel challenged. This text also briefly mentions recommendations on how to use adaptive technology with song integration and is the only text of the three to do so. With in-depth talk about physical disabilities, visual impairments, hearing impairments, cognitive disorders, gifted students, extra resources and technological help, when it comes to talking about students with exceptionalities, this text comes in first place.

### **Reported Benefits of Song Use in the Average K-5 Classroom**

This section goes into detail about the different benefits each text presents about using music and song in the average K-5 classroom. Each text is given a 1st, 2nd, and 3<sup>rd</sup> placement based on the number of benefits presented for pre-service and in-service teachers using the texts to learn about song integration benefits.

### **Richard and Atterbury**

As this text does not present many integrative ways in which music and song can be used in the average K-5 classroom, there are a limited number of benefits listed as well. The first benefit listed is that music and song can be used to enhance a difficult lesson such as learning Haiku. The second benefit mentioned is that, when music is paired with movement, students experience educational enrichment in a memorable way. With only two benefits listed, it puts this text in last place in terms of benefits presented.

### Robertson, Hall, and Spano

The Robertson, Hall, and Spano text presents benefits of song use in the classroom throughout the text as a way to "excite students to learn," change the way teachers look at science, math, and literary components of teaching, to create engaged learning, allow students to feel comfortable exploring topics outside of their comfort zone, and to allow students a deeper understanding of the content at hand (Robertson, Hall, Spano, 2010, p. 10). The text also mentions that music will evolve one's classroom into one that sparks creativity in both the teacher and their students. There are no specifics about the benefits and effects of music and song use in the classroom. With more benefits presented than in the Richard and Atterbury text, this text falls in second place.

### Anderson and Lawrence

This text presents many benefits to using music and song in the general K-5 classroom. The first benefit is that it promotes rapid brain development for younger students. The second is that, through using music and song interactively, teachers connect to psychomotor, cognitive, affective, and active learners more. The third benefit

presented is that music and song can promote and reinforce topics and can provide a multisensory and multicultural aspect to teacher's lessons. The fourth benefit presented is that it motivates students to continue and enjoy learning. The fifth and final benefit mentioned is that it provides easy access for cross cultural and cross curricular activities. With a total of five different benefits mentioned throughout the text Anderson and Lawrence's text comes in 1st place in terms of benefits presented.

### Discussion

The purpose of this study was to analyze the content of three elementary music method books used in preparing K-5 pre-service and in-service teachers to integrate music and song into their future classrooms. In general, the findings of this study are consistent with the literature reviewed. (Thares, 2010; Crowther, 2011; Curtis and Fallin, 2014; Tomlinson, 2014; Glenn, 2017).

### **Types of Songs Related to Integrative Subjects and Categories**

When it comes to types of songs related to integrative subjects and categories, the three texts presented each differently. Each of the songs that the texts had in common were presented both similarly and differently based on the standards and activities that were associated with each song. As stated previously in the results, only one of the texts, Robertson, Hall and Spano, contained a vast amount of integrative subjects and categories. As shown in Appendix B most of the songs discussed by two or more of the books fall into a set of two curricular subjects, social studies, and language arts. As many of the songs presented such as *We Shall Overcome*, and *Hickory Dickory Dock* follow poetry schemes and/or have deep historical ties, it is no wonder that, when looking at the type of songs found in at least two of the text fall under these two curricular subjects.

The newer texts came to represent more subjects for integration. For example, in Appendix B, one sees that at least two of the text's present songs such as *5 Green Speckled Frogs* and *Hot Cross Buns* that could be used for subjects like science and math. By looking at the completed song list in Appendix A one can also see other subjects like movements/P.E. represented as well, with songs such as *Dance Song*, *I Wish I Were a Windmill*, and *We're Going on a Bear Hunt*.

### Strategies

When reading about the strategies mentioned throughout the three texts, it was observed that only one of the texts, Robertson, Hall, and Spano, presented teaching strategies or strategies for integrating music into the general K-5 classroom by name. The authors of the text taking a more objective and research like approach when presenting this information by recommending that music and song be used in one of three ways: Unidirectional, Bidirectional, and Multidirectional. The other two texts presented information about teaching strategies and strategies for integrating music into the general K-5 classroom through describing the teaching strategies not specifically naming them. Instead, the two texts, by Richardson and Atterbury and Anderson and Lawrence, took a more narrative approach to explaining their suggestions for teaching strategies. Through this narrative approach the authors mentioned recommendations such as integrating music daily, following the natural integration processes that are based on students' natural progression of ideas, and to use the resources you have around you to make the most of music and song integration.

### **Lesson Plans**

As the text went from oldest to newest, more integrative lesson plan examples were presented. The oldest text, by Richardson and Atterbury, throughout presented in class activities based on learning about music and blank lesson plans for pre-service teachers to practice filling out rather than completed examples. The text as they went on in years from the oldest to the newest started to lean away from lesson plans strictly targeting music to lesson plans that target music and other integrative curricula found in general K-5 classrooms.

This change directly represents how developmental psychology and the study of neuroeducation have played into the development of education addressed by literature previously read. The change also supports the idea of music and song being mnemonic devices that can be used across curricula as addressed in the lesson plans that were presented.

When examining Appendix D, a change can be noticed in the different lesson plans presented by the three texts. In the first two lesson plans from Richardson and Atterbury one finds that the lesson plans are based more on the idea of creating or learning about music in an authentic manner than through a cross-curricular connection with other subjects. For example, in lesson plan one by Atterbury and Richardson in Appendix D, the students are asked to make a story in a musical accompaniment lesson. The act of making the story is only lightly addressed in the first step by having students finish the story line by picking pronouns and filling in the blanks and then no longer discussed. This is quite different to how lesson plan two is used as it focused on language arts still with a heavy musical background influence. These two lesson plans would work when being used as a music teacher and general teacher collaboration method proposed

by Curtis and Fallin for integration, but might be difficult when integrating the lesson plan ideas only by a general K-5 teacher as both rely on having some type of musical background and understanding.

As more information and integrative strategies have been implemented and discovered over the years, one finds that when looking at cross-curricular lesson plans the integrative subjects begin to make a more prominent appearance. This can be seen through the lesson plans presented by Robertson, Hall, and Spano and the lesson plans presented by Anderson and Lawrence in Appendix B. In the Robertson, Hall, and Spano text, the music and general teacher collaboration methods are used to create a lesson that involves students using the feelings that music evokes to complete a creative writing task using partner check lists, writer's notebooks, elements of fiction planning sheets, story board templets, and other writing materials as the music is used as an activating strategy for the lesson. This lesson places more emphases on language arts than music. The Anderson and Lawrence text addresses music and song integration in lesson plans in a similar manner. When looking at lesson plan one by Anderson and Lawrence, the subject of social studies is vastly more represented than the idea of music and song. Instead music and song are used as examples and supportive evidence for the lesson plan. The song *Yankee Doodle Dandy* is used as a representation of music during early life in America not as something to be analyzed or changed from a musical standpoint.

### **Students with Exceptionalities**

When examining how the three texts discussed students with exceptionalities, I was not surprised to find the Robertson and Atterbury text come in last place for information in this theme as the knowledge of students with exceptionalities have vastly

grown since 2001. Since 2001 not only has the term Autism Spectrum Disorder and other disabilities, impairments, and special needs has evolved, but new information on how to help those students thrive has been published as well.

One can see how quickly the information about the students with exceptionalities sections change in just one year by comparing how much information is in the Anderson and Lawrence text and the Robertson, Hall, and Spano. With new information published constantly it was no surprise that the newest text by Robertson, Hall, and Spano contained the most information and the oldest text by Robertson and Atterbury contains the least on modifications and integrating music and song in general K-5 classrooms for those with exceptionalities.

Therefore, it is easy to see what placement each text was given based on the amount of information presented. With a dedicated total of twelve pages to students with exceptionalities, the Robertson, Hall, and Spano text came in first. With a total of seven pages, the Anderson and Lawrence text came in second, and, with a total of three pages, the Robertson and Atterbury text came in third.

#### **Reported Benefits of Song Use in the General K-5 Classroom**

As these texts are meant to inform pre-service and in-service teachers how to integrate and use music in the general K-5 classroom, I was quite shocked that there was not much about the benefits of music and song use in the classroom mentioned throughout all three texts. When reading the texts, I found myself either reading a quick paragraph or digging about halfway through each text before learning about the benefits of song use in the classroom. When first receiving the texts, I was expecting to see a whole chapter on the benefits of using song and music in the classroom and was quite disappointed in all but one of the texts.

The Anderson and Lawrence text was the only text of the three to give specific scientific reasoning behind the benefits of music and song in the general K-5 classroom. The other two text took narrative approaches such as, it will gain student interest or spark creativity.

### Conclusion

The overall summary from all three of the analyzed texts evolved into three points. Point one is that songs and music should be used in the classroom creatively and in a way that promotes student engagement in learning. Point two is that general K-5 teachers must have a strong understanding of potential cross-curricular connections, music teaching, and time management to successfully implement song and music use in the classroom. Finally, point three, song choice is everything. If a general K-5 teacher picks out a song that does not add value to the lesson, topic, or unit being taught, then the song has a chance to distract, confuse, and cause misconceptions in the classroom. When a teacher considers points one and two along with the learning styles in their classroom when picking out songs to integrate into their curriculum, song use in the classroom will become successful in promoting the lesson, topic, or unit being taught. It can become a long-term memorization tool at their students' disposal whenever it is needed.

In conclusion, through this content analysis I have determined that no two teaching texts are alike. Some present a plethora of information while others only represent a small fraction of what could be useful to both pre-service and in-service

27

educators. I have also found that time has a major effect on content presented. The oldest text by Richard and Atterbury, relied on old teaching practices that match the time it was published, 20 years ago, while the other two that presented teaching strategies and topics that present more current and up to date teaching practices. In conclusion, I have also found through the three texts that music and song in the classroom can only be beneficial if the teachers integrate music and song through careful and creative planning.

To effectively see how information, examples, and the benefits of music and song integration in the general K-5 classroom proposed by the three texts is being practically used, I would suggest following this research with a case study. By completing a case study in which interviews and surveys are completed with five to six different elementary teachers from different areas, one would be able to examine the practicality of strategies recommended by the authors.

### **Reference List**

Anderson, W.M., Lawrence, J.E. (2007). Integrating music into the elementary classroom. *Schirmer Cengage Learning*, 1-488. ISBN: 978-0-495-56985-5.

Carbone, E. (1998). Teaching large classes: tools and strategies. *Thousand Oaks, Calif: SAGE*, Retrieved From:

http://search.ebscohost.com.ezproxy.mtsu.edu/login.aspx?direct=true&db=cat002 63a&AN=mts.b4850560&site=eds-live&scope=site

Cohen, S. Freeman, K. Rabinowitz, M. (1992). Use and maintenance of strategies: the influence

of accessibility to knowledge. *Journal of Educational Psychology*, 84:2, 211-218. Crowther, G. (2011). Using science songs to enhance learning: an interdisciplinary approach.

*Life Sciences Education*, 11, 26-30.

Curtis, L. Fallin, J. (2014 December). Neuroeducation and music collaboration for student

success. Music Educators Journal, 52-56. DOI: 10.1177/0027432114553637.

Harris, K.R. Graham, S. (2012). Universal design for learning in the classroom practical application. *The Guilford Press*, 1-153.

Plass, J. L. Homer, B. D. Kinzer, C. K. (2015). Foundations of game-based learning, *Educational Psychologist, 50:4,* 258-283, DOI: 10.1080/00461520.2015.1122533

Richardson, C.P., Atterbury, B.W. (2010). Music every day transforming the elementary classroom. *McGraw Hill Publishing*, 1-399. ISBN: 0-07-052396-7.

Rickard, N. Vasquez, J. Murphy, F. Gill, A. Toukhsati, S. (2010). Benefits of a classroom-based

instrumental music program on verbal memory of primary school children: a longitudinal study. *Australian Journal of Music Education*, 1, 36-48.

Robinson, N.R., Hall, S.N., Spano, F. P. (2010). Teaching elementary music integrative strategies between music and other subjects. *Kendall Hunt Publishing Company*, 1-260. ISBN: 978-0-7575-7795-6.

Sayeski, K. (2011). Effective spelling instruction for students with learning disabilities. *Hammill* 

*Institute on Disabilities*, 47(2), 75-81. DOI: 10.1177/1053451211414191.

- Thares, S.K. (2010 May). Using music to teach reading in the elementary classroom. University of Wisconsin-Stout, 1-41.
- Owens, P. Sweller, J. (2008). Cognitive load theory and music instruction. *Educational Psychology*, 28:1, 29-45. DOI: 10.1080/01443410701369146.
- Tomlinson, C.A. (May 2014). The differentiated classroom responding to the needs of all learners. *McMillan Publishing*, 2:1.
- Yasmin, M. Naseem, F. Massco, I.C. (20 January 2019). Teacher-directed learning to self-directed learning transition barriers in Pakistan. *Studies in Educational Evaluation, 61,* 34-30. DOI: https://doi.org/10.1016/j.stueduc.2019.02.003

## APPENDIX A

Completed Song List from Analyzed Texts

### **Richardson and Atterbury (Songs Highlighted)**

#### "A la puerta del cielo," 104 "A Ram Sam Sam " 362

Aardema, Verna, 264 AB (binary) form, 159, 169–172 ABC (ternary) form, 159, 172 Abstract reasoning, 4-5 Accidentals in key signatures, 232-233 types of, 230 Accountability, 299 Aesthetic experience, 4 Aesthetic Foundations for Thinking (Richards), 193–194, 203–204 (Hichards), 193–194, 203–204 Agogo bells, 222 "All Night, All Day," 94–95, 253, 295 "All Night/Swing Low," 362 "All Through the Night," 346 "All Who Born in January," 302–303 \*All Who Born in galaxies, we was a "Alleuia, Amen," 361 "Alouette," 101, 227 "Amazing Grace," 109–110 "America" (Carey), 63, 168 "America the Beautiful" (Ward/Bates), 138 American Orff-Schulwerk Association, 267 "American Salute," 176, 198, 237 Anacrusis, 26–27 Angelou, Maya, 13n, 41 mal Fair, "Annabelle," 278 3. 332 Aristotle, 158 Armstrong, Louis, 341–342 Arpeggio, 344

Arpeggio, 344 Art listening and, 203–206

movement and, 319–321 Autoharps, 217, 224

Bach, Johann Sebastian, 164, 179 Barlines double, 18–19, 180 measures and, 18 "Barnyard Song," 89, 155, 183 Barry, Dave, 217 Bass clef (F clef), 46 Bates, Katharine Lee, 138

bass clet (F clet), 46 Bates, Katharine Lee, 138 Battle Hymn of the Republic" (Steffe/Howe), 64, 114

#### "Bes," 178 Best, R., 10n Binary (AB) form, 159, 169–172 "Bingo," 86 Blake, William, 41 Blue notes, 341 "Bluebells," 152 "Bluebird, Bluebird," 88 Blues songs, composing, 341–344 "Boatman, The," 333 Bon dance, Japanese, 290–291 Bongo drums, 222 Brand, Oscar, 117 "Bransle" (Gervalse), 151 Brown Bear, Brown Bear, What Do You

See? (Martin), 264 Bruner, Jerome, 5, 10n, 299 Buchanan, Daniel C., 45 "Buenos Dias, Amigo." 248 "Built My Lady a Fine Brick House," 54 Burakoff, Gerald, 151, 183, 274 Burakoff, Sonya, 183, 366, 367 "Burn, Little Candles," 277 "Button, You Must Wander," 54, 212 "Bye, Bye Baby-O," 48

Call charts, 176, 197-198 Call-response activities, 84, 267-268 "Camptom Races" (Foster), 326-327 Canon, 292, 361, 363 Carey, Henry, 63 Carle, Eric, 264 Cauley, Lorinda Bryan, 264 Chest voice, 107 Chords guitar, 226-228, 383-384 piano and electric keyboard, 234-235, 247-253 Chromaharps (TM), 217, 224 "Chumbars, "55 "Circus Music" from The Red Pony (Copland), 172-173, 194, 195-196, 197-198, 215-216 "Au Claire de la Lune," 33

Classroom management, 8–9, 358–359 small groups and, 358 whole class and, 358–359 Classroom teacher, case study, 1–2



#### Claves, 220 Clefs

#### bass (F clef), 46 treble (G clef), 45, 46 "Click Go the Shears," 144–145 "Closet Key," 73

Coal Quay Market," 58, 237, 285–286 Coda, 176 Cohan, George M., 62 Composing: see Creating music Compound meter, 23–25 Conducting, 236–239 bringing performers in, 238 cut-oft, 238

cur-on, 230 meter in, 236–238 of rounds, 238–239 Conga drums, 222 Contrast, 159–164 Convergent thinking, 199 Copland, Aaron, 172–173, 194

"Cotton-Eye Joe," 328 "Court of King Carraticus, The," 56

#### Cowan, Marie, 61, 170 Cowbells, 222

Cowbells, 222 Crash cymbals, 222 Creating music, 331–344 blues, 341–344 with children, 349–361 case study, 350 children as sound makers, 349 integrated lessons in, 351–357 logistics of, 358–360 national standards and, 360–361 portfolio evaluation in, 359–360 special needs students and, 358 rap, 338–341, 356–357 review of music fundamentals, 331–338 harmony, 336–338 pitch, 334–336 rhythm, 331–336 Creative movement, 283–284, 286–287, 310–311 Crescendo defined, 40, 57 symbol for, 40, 57 Cytical thinking, 199–200 "Cucaracha, La," 116–117

393

#### 394 Index

Cultural context, 158 Curriculum, integrated; see Integrated curriculum Cut-off, 238

Dahl, K. L., 10n

"Danse de Hercules" (Susato), 366, 367 Davis, Jirmie, 250 "Day-O," 116 Decrescendo defined, 40, 57 symbol for, 40, 57 Der Rosenkavalier (Strauss), 178, 301 Directed music listening, 197–198 Disabilities, students with; *see* Special needs students Divergent thinking, 199 Djembe, 223 Do hand sign for, 51–52 line notation for, 51–52 obbin, Dobbin," 132 Dotted notes, 19–20, 22–23, 149–151, 374 Double bar, 18–19, 180 "Down by the Bay," 98 "Down in the Valley," 295–296 "Down the River," 131 "Down the Station," 326 "Dreydl," 245–246 121-122, 228 Dry Bor Duets, 150–151, 182, 323, 345–346, 363–368 Duple meter, 18, 236 Duration, 373–374 in musical notation, 11 varied, 20-21 Dynamics crescendo, 40, 57 decrescendo, 40, 57 defined, 40 as musical element, 5 on recorder, 29 symbols for, 40, 56–57 Echo-clapping, 174 "Een kint gheboren in Bethlehem," 324,

367 Eighth note, 20, 21, 274-278 Eighth rest, 20, 21 "El Dorado," 286-2 Emberley, Rebecca, 265 Enactive representation, 5 "Engine, Engine Number Nine," 47, 85, 152 Ensemble playing, 235-242 additional playing experience, 239-242

conducting in, 236-239

meter signature, 237-238 pulse in, 235-236 Ethnomusicologists, 158, 160 'Every Night," 67-68 'Every Time I Feel the Spirit," 177 'Ezekiel Saw the Wheel," 70, 126

F clef (bass clef), 46 Fa, hand sign for, 54 Dell, The," 136 Fermata, 212 Fifth (interval), 180 Finger cymbals, 222 Finnas, 196 of Folk Songs, 143 First ending, 180 Five pitches on the recorder, 179–185 in singing, 51–54 Flat symbol, 230 Fleischman, Paul, 265 "Flight of the Bumblebee" (Rimsky-Korsakov), 178–179 Flow in movement, 283–284, 311 Folk dances, 290–291, 304 Israeli *hora*, 290 Japanese Bon dance, 290–291 Folk music, 142–143 Folk tales, 264–265 Form, 385 binary (AB), 159, 169–172 listening and, 159, 167–176 as musical element, 5 quaternary (AABA), 168 ternary (ABC), 159, 172–173 theme and variations, 173–174, 176 Forte, 57 Fortissimo, 57 Foster, Stephen, 53, 66, 326 Fourth (interval), 149 Freppon, Penny A., 10n ère Jacques," 102 Jggerin Tanz, Der" (Neusiedler), 151 Fundamental movements, 282–283, 302–303 "Fung Yang Song," 335-336 "Funga Alafia," 113, 267-268, 287-288

G clef (treble clef), 45 Gardner, Howard, 147, 154n Gervaise, Clauda, 151 Gestural listening maps, 203-206 Glazer, Tom, 143 Glockenspiels, 223 Go, Tell It on the Mountain," 247 57 Goals 2000, 6, 147 "Going over the Sea," 93 "Good King Wenceslas," 297 "Good News," 85

# "Good Night, Ladies Goodlad, John, 147 Gould, Morton, 173

"Great Big House," 213 Greene, Madelynne, 290-291 Grossman, Julius, 124 Guiro, 220 Guitar, 224-229 A7 chord, 227-228 chord lingerings, 383-384 D major chord, 227-228 E minor chord, 226-227 G chord 228 G chord, 228 songs for, 226–228 strings on, 225 tuning, 225–226

#### piku " 45 Half note, 21

Half rest, 21 Half steps, 229–231 Hand drums, 222 Hand signs for do, 51–52 for fa, 54 for la, 43–45 for mi, 42–45 for re, 51 for sol, 42 for ti. 54 Harmony, 385 canon, 292, 361, 363 defined, 71 duets, 150–151, 182, 323, 345–346, 363–368 as musical element, 5 as musical element, 5 partner songs, 126–131, 362 on the recorder, 71, 72, 150–151, 180–182, 211, 361–368 singing and, 126–133 on stringed instruments, 217, 224–229 triads, 181, 211, 234-235, 336-338 Haussmann, Valentin, 244 Head voice, 107 a Bluebird." 211 Hettrick, William E., 151, 183 Homophonic texture, 178-179 "Hop, Old Squirrel," 277 Hora, 290 Hot Cross Buns." 73, 247 How the Ostrich Got Its Long Neck (Aardema), 264 Howe, Julia Ward, 64, 114 Hughes, Langston, 44 "Hummingbird," 304-305 "Hush, Little Baby," 232-235, 293

"I Am Young and I Am Positive," 339, 341 "I Eat My Peas with Honey," 51–52 "I Have a Car," 53 Iconic representation, 5 302, 303 "If You're Happy," 252, 3 Improvisation, 266–268

### "In dulci jubilo," 346 "Inanay," 160–161, 165, 309

Infants aesthetic experiences of, 4 singing of, 82 Instruments; see Playing instruments and specific instruments Integrated curriculum, 7 composing and, 351-357 language arts, 353-357 science, 351-352 listening and, 200-207 art, 203-206 language arts, 202-203 lesson on manufacturing, 200-202 movement and, 312-321 art. 319-321 language arts, 312-314 science, 317-318 social studies, 314-316 playing instruments and, 260-272 categorizing and classifying sounds, 260, 261-262 improvisation in, 266-268 literary works and, 264-266, 268-270 production of sounds, 260, 262-264 science and, 270-272 Intermediate teaching scripts/lesson plans call-and-response improvisation, 267-268 kinesthetic response, gestural maps, 204-206 language arts composing and, 356-357 enhancing haiku with instruments, 269-270 science movement and, 317-318 sound and, 271-272 social studies, movement and, 314-316 thematic lesson on manufacturing, 200-202 whole song method, 124-126 Intervals kinds of, 149, 180, 229-231 on piano and electric keyboards, 229-231 in recorder playing, 149, 180, 209, 229-231 singing of older children and, 143 Introduction, 176 Iron Foundry, The, Israeli hora, 290

#### "J'ai Du Bon Tabac," 365–366 Japanese Bon dance, 290–291 Jarrett, Keith, 171 "Jesu, Joy of Man's Desiring" (Bach), 164 "Jesus, Lover of My Soul," 164 Jingle bells, 222 "Jingle Bells" (Pierpont), 277, 347–348 Jingle clogs, 222

"John B. Sails," 119–120 "Johnny, I Hardly Knew Ye," 174–175 "Jolly Old Saint Nicholas," 294 Jones, T., 237 "Joshua Fit the Battle of Jericho," 118–119 Joyful Noise: Poems for Two Voices (Fleischman), 265

### "Kaeru no Uta (Frog's Song)," 105-106,

310 Kaufman, William I., 90 Keenan-Takagi, Kathleen, 162–163 Kelly, L., 82, 154n Key, Francis Scott, 115 Key signatures, 232–233 accidentals in, 232 major scale, 233 Keyboard instruments, 229–235, 247–253 "Kima Duina," 178 Kinesthetic response gestural listening maps, 203–206 of younger children in listening, 193 King, Stephen, 217 "Kum Bah Yan," 60, 296 "Kye Kye Kule," 100–101

La hand sign for, 43-45 line notation for, 44 "La Cucaracha," 116-117 "La Muñeca." 294 Laban, 283-284 Langer, Susanne, 281 Language arts composing and, 353-355, 356-357 listening and, 202-203 movement and, 312-314 playing instruments and, 260-261, 264-266, 268-270 punctuation and, 202-203 whole language approach, 7, 257, 260-261, 264-266, 268-270 "Le Roi Dagobert," 246 "Leang Dal," 178 Ledger lines, 55 nfant et les sortilèges" (Ravel), 169 Lesson plans; See Intermediate teaching scripts/lesson plans; Primary teaching scripts/lesson plans Lightly Row," 184 Li'l Liza Jane," 95 Listening, 157-179 altentive, 157-159 with children, 189-208 case study, 191-192 child's perspective in, 208 directed music listening, 197-198 final synthesis in, 195

> 203-206 integrated lessons in, 200-207 listening classroom and, 189-190 materials and sources, 196-197 national standards and, 208

gestural representation and,

#### Index 395

older children, 195-198 playing instruments and, 259 special needs students, 198-199 teacher modeling in, 192 thinking skills and, 199-200 variety in, 192, 195, 196 visual representation and, 193-195 younger children, 192-195 contrast and, 159-164 form and, 159, 167-176 repetition and, 159-164 texture and, 178-179 timbre and, 176-178 Listening maps gestural, 203-206 teacher-made, 197 visual, 193-195, 197 Literary works, 260-261 adding sounds to, 268-270 incorporating instruments into, 264-266 "Little Chickens," 251 "Little Red Caboose," 134, 327 "Little Tom Tinker," 214, 295 "Little Tommy Tucker," 49-50 'London's Burning," 328 "Long-Legged Sailor," 74, 212 "Love Somebody," 246 "Lucy Locket," 50 Lyrics, 342 Lytle, James H., 147, 154n McGraw-Hill Share the Music Series, 6 MacMillan, 143 Major scales, 55, 334 key signatures, 233 list of, 374 whole and half steps in, 230-231 Major triads, 336-337 ama Pa 99-100 Maracas, 221 Martin, Bill, Jr., 264 Mason, Lowell, 5 "Matilda," 140-141 Measures, 18 Melody, 385 contour of, 146, 160 as musical element, 5 Membranophones, 222-223 "Merrily We Roll Along," 33, 184 Metal instruments pilched, 223 unpitched, 222 Metallophones, 217, 223 Meter signature, 18-19, 173-174 compound, 23-25 conducting and, 236-239 simple, 24 6/8. 210-211 Mezzo forte, 57 Mezzo piano, 57 Mi hand sign for, 42-45 line notation for, 44 Mi Chacra," 96-97 "Mice and Crickets," 245

#### 396 Index

"Michael Finnegan," 136 Millay, Edna St. Vincent, 41 Miller, R., 368n Minor scales, 334, 375 Minor triads, 337-338 Miron, Issachar, 124 "Miss Mary Mack," 93-94 "Mister Frog," 251 "Mister Frog Went A-Courtin'," 327, 348 Mitchell, Charles, 250 Modeling by teachers of listening, 192 of singing, 83 Monophonic texture, 178 "More We Get Together, The," 248 Movement, 281-291 with children, 299-322 case study, 300-301 child's perspective in, 322 integrated lessons in, 312-321 movement response and, 299 national standards and, 322 special needs students and, 303, 322 types of movement, 301-311 folk dances, 290-291 partnership of music and, 281-282 review of fundamentals through, 287-289 pitch, 289 rhythm, 287 singing, 287-288 types of, 282-284, 301-311 creative, 283-284, 286-287, 310-311 fundamental, 282-283, 302-303 structured, 285-286, 303-310 "Muñeca, La," 294 Music in daily planning, 7 defined, 4 importance of, 6 nature of, 4 world, 8 Music Alone Shall Live," 361 Music Educators National Conference, 147 Music equal opportunity, 5 Music historians, 158 Music teacher case study, 2-3 classroom realities and, 8-9 feelings of, 8-9 reasons for having, 5-6 Musical elements, 5-6 Musical terminology, 158 Musicians, nature of, 4-5 "My Bonnie Lad," 324 "My Head and My Shoulders," 325

National Endowment for the Arts, 197 National Standards for Arts Education, 6 composing, 360–361 listening, 208 movement, 322 playing instruments, 272–273 singing, 6, 147–148 Natural symbol, 230 Neusiedler, Melchior, 151 Noteheads, 19–20 Notes dotted, 19–20, 22–23, 149–151, 374 duration of, 373–374 types of, 21, 373 "Now Let Me Fly," 69, 127 "Oats, Peas, Beans, and Barley Grow," 213 "Oh, Dear, What Can the Matter Be?," 130

Oh, My Aunt Came Back," 142 Oh, Susanna" (Foster), 53, 66 Oh, Won't You Sit Down?," 139-140 'Old Blue," 249 'Old Dan Tucker," 139, 325–326 'Old Gray Cat, The," 92 "Old Joe Clark," 99 Old MacDonald," 135, 293 Old Texas," 67 Older children; see also Intermediate teaching scripts/lesson plans defined, 107 listening of, 195-198 directed music listening, 197-198 materials and sources for, 196-197 playing instruments with, 257, 266-272 adding sounds to poems and stories, 268-270 improvisation in, 266-268 in science lesson, 270-272 singing of, 106-134 characteristics, 83 favorite songs, 135, 140-141 harmony in, 126-133 song literature, 107-124, 135, 140-141 song selection and, 143-145 voice range, 106-107 whole song method, 124-126 Omnichord, 224 "One Bottle of Pop," 133, 172 "One Little Elephant," 137 "One More River," 108–109 Orff, Carl, 266-267, 280n Orff instrumentarium, 217, 223, 224, 266-267 Ostinato, 332-333 Pancake Boy, The (Cauley), 264

Parish, Mitchell, 124 "Parson's Farewell," 347 Partner songs, 126-131, 362 Paterson, A. "Banjo," 61, 170 "Pease Porridge Hot," 48 Pentatonic scales, 334-336 Perkins, David N., 10n Petri, Michala, 171 Piaget, Jean, 4, 10n, 104, 154n Pianissimo, 57 Piano (dynamic), 57

Piano and electric keyboards, 229-235 guitar and, 225-226 key signatures, 232-233 songs for, 247-253 three chords, 250-253 two chords, 247-250 triads and chords, 234-235 whole and half steps, 229-231 Pickup, 26-27 "Pie Jesu" from Requiem (Rutter), 58, 161-162, 179, 289, 311 Pierpont, James, 277, 347 Pitch, 37-78 difficulties in matching, 146 harmony and, 71, 72 notation of, 11, 45-57 clefs in, 45-46 dynamic changes in, 56-57 longer songs, 60-70 pitch and rhythm symbols in, 46-51 staff in, 45-47 on recorder, 29-33, 71-74 A pitch, 30-31 B pitch, 29-30 C pitch, 148-149 D pitch, 179-180, 291-297 E pitch, 273-274 F pitch, 208-209 F# pitch, 243-246 G pitch, 31-32 harmony and, 71, 72 high E pitch, 344-348 low C pitch, 323-324 three pitches in, 71-72 review through movement, 289 scales major, 55, 230-231, 233, 334, 374 minor, 334, 375 pentatonic, 334-336 singing confidence in, 37-38 five pitches in, 51-54 hand signs for, 42-45, 47, 51-52, 54-55 moving from speech to song, 41 pitch matching, 84 range of younger children, 86-87 seven pitches in, 54-56 speaking vs. singing voice, 38-40 three pitches in, 43-45 two pitches in, 42-43 vocal differences in adult singers, 57-60 Pitched instruments, 223-224; see also Guitar; Piano and electric keyboards; Recorder metal, 223 stringed, 217, 224-229 wood, 224 Place Called School, A (Goodlad), 147 Plato, 158 Playing instruments, 217-242 categories of instruments, 219-224 pitched, 223-224; see also Guitar; Piano and electric keyboards: Recorder

unpitched, 219-222 younger children and, 260, 261-262 with children, 257-273 adding sounds to poems and stories, 268-270 case study, 258-259 categorizing and classifying sounds, 260, 261-262 child's perspective in, 272 imagination in, 260-261 improvisation in, 266-268 instrumental enjoyment in, 257-258 language arts and, 260-261, 264-266, 268-270 listening in, 259 national standards and, 272-273 older children, 257, 266-272 production of sounds in, 260, 262-264 in science lesson, 270-272 special needs students, 272 younger children, 257, 260-266 ensemble playing, 235-242 additional playing experience, 239-242 conducting in, 236-239 meter signature, 237-238 pulse in, 235-236 guitar, 224-229, 383-384 joys of, 217 key signatures, 232-233 piano and electric keyboards, 229-235, 247-253 pitched instruments, 223-224 recorder; See Recorder rhythm review, 218-219 unpitched instruments, 219-223 Plectra (picks), 171 Poems; See Literary works olly Wolly Doodle, Polyphonic texture, 178, 179 Portfolio evaluation, 359-360 Preschool children, music for, 6 Primary teaching scripts/lesson plans art, movement and, 319-321 categorizing sounds, 261-262 language arts composing and, 353-355 enhancing story with instruments, 265-266 movement and, 312-314 punctuation and, 202-203 rote song method, 105-106 science, composing and, 351-352 sound production, 263-264 tonal memory, 84-85 Pulse, 12-18 in ensemble playing, 235-236 finding, 12-13 rhythm and, 13 subdividing, 13-18 Purcell, Henry, 151

"Quand j'étais mon père," 183, 238 Quarter note, 20, 21 Quarter rest, 20, 21 Quaternary (AABA) form, 168 Questions, and listening of younger children, 193 "Quilla Bung," 312–314

"Rain, Rain Go Away," 50-51 Rainstick, 221 Rap music, composing, 338-341, 356-357 Rattlin' Bog, The," 107-108 Ravel, Maurice, 169 Re hand sign for, 51 line notation for, 51 Reckless Blues," 341-344 Recorder, 28-33 A pitch, 30-31 B pitch, 29-30 beginning to play, 29 C pitch, 148-149 D pitch, 179-180, 291-297 E pitch, 273-274 F pitch, 208-209 fingerings for, 381 F# pitch, 243–246 G pitch, 31-32 harmony and, 71, 72, 150-151, 180-182, 211, 361-368 high E pitch, 344-348 intervals and, 149, 180, 209, 229-231 low C pitch, 323-324 parts of, 28 positioning hands on, 28-29 rhythm syllables with eighths and sixteenths, 274-278 rules for playing, 29 skips on, 32 songs for, 73-74, 211-214, 324-328, 346-348 with D pitch, 292-297 duets, 150-151, 182, 323, 345-346, 363-368 with E pitch, 274, 276-278 five-pitch, 179-185 with F#, 243-246 harmony and, 361-368 three-pitch, 32-33 triads, 181, 211 Reflective thinking, 189 Refrains, 145 Repeat symbol, 180 Repetition, 159-164 Resonator bells, 217, 234 Rests dotted, 374 duration of, 373-374 names of, 20 nature of, 15 types of, 21, 373 Rhythm, 11-35, 385 anacrusis (pickup) in, 26-27 complicated types of, 27-28 compound meter in, 23-25 dots in, 19-20, 22-23, 149-151, 374

#### Index 397

duration in, 11, 20-21 meter and, 18-19 as musical element, 5 noteheads for, 19-20 organizing, 18 ostinato in, 332-333 pulse (steady beat) and, 12-18 reading, 21, 46-51 rests in, 15, 20 review practice, 218-219 review through movement, 287 rhythm syllables for, 11, 14-18, 46 stick notation of, 11, 14-18, 20 syncopation of, 25-26, 245-246 ties in, 22-23 triplets in, 28, 331-332, 374 Rhythm syllables, 11, 14-18, 46 for four sounds on beat, 16-18 for one beat, 14-16 for three sounds on beat, 16-18, 28 for two sounds on beat, 14-16 Richard Smallwood Singers, 164 Richards, Mary Helen, 193-194, 203-204 Richardson, Carol P., 116 "Ridin' in the Buggy," 73, 276 "Rigaudon" (Purcell), 151 Rimsky-Korsakov, Nikolay, 178–179 "Rise Up O Flame," 238–239 "Rocky Mountain," 213 "Roi Dagobert, Le," 246 "Rorro, El," 102–103 Rosenkavalier, Der (Strauss), 178, 301 Rote song method, 104-106 Rounds conducting, 238-239 playing, 361-362 "Row, Row, Row Your Boat," 127 Rutter, John, 58, 161 "Sakura," 91 "Sally Go 'round the Sun," 52, 92 Sambalele," 305-308 Sandpaper blocks, 219 onda," 96 Scales major, 55, 230-231, 233, 334, 374

mijor, 53, 30–231, 233, 334, 374 minor, 334, 375 pentatonic, 334–336 "Scarborough Fair," 118, 364 Schmidt, H., 237 Science composing and, 351–352 movement and, 317–318 using instruments in, 270–272 "Scotland's Burning," 361 Scripts for teaching; See Intermediate teaching scripts/lesson plans; Primary teaching scripts/lesson plans Second (interval), 149

Second ending, 180 "See-Saw," 48 "Serra, Serra, Serrador," 308–309 "Shalom chaverim," 226

Share the Music Series (McGraw-Hill), 6 Sharp symbol, 230

Sounds

#### 398 Index

Sheep Shearing," 144 She'll Be Comin' Round the Mountain," 253 Shoo, Fly," 250, 278 Short-term memory, 189 Silver Burdett/Ginn, 6, 143 Tiple Gifts," 112, 292 Simple meter, 24 Singing, 37-70 adult vocal differences in, 57-60 with children, 79-148 case study, 80-82, 146 child's perspective in, 147 how children learn to sing, 82-83 infants, 82 national standards and, 6, 147-148 nurturing children's singing skills, 83-86 older children, 83, 106-134, 135, 140-141 pitch matching, 84 singing classroom, 79-80 song selection for, 141-145 special needs in, 86, 145-146 tonal memory in, 84-85 younger children, 82-83, 86-106, 135-143 confidence in, 37-38 finding singing voice, 39-40 harmony in, 126-133 pitch in five pitches, 51-54 hand signs for, 42-45, 47, 51-52, 54-55 three pitches, 43-45 two pitches, 42-43 review through movement, 287-288 speaking versus, 38-40 Six Little Ducks," 94 Sixteenth note, 20, 21, 274-278 Sixteenth rest, 20, 21 Sixth (interval), 209 Siyahamba," 123 Skinnamarink,\* 103 "Skip to My Lou," 129, 243 Skips, 32, 143 "Slide, Frog, Slide," 178, 287 Smith, Bessie, 341-342 Smith, J. S., 115 Smith, Samuel F., 63 Social studies, movement and, 314-316 Sol hand sign for, 42-45 line notation for, 44 Solleggio syllables, 162 do, 51-52 fa. 54 hand signs lor, 42-45, 47, 51-52, 54-55 la, 43-45 mi, 42-45 re. 51 sol, 42-45 11, 54 Some People\* from Gypsy, 58, 165 Sonata for Recorder and Harpsichord," 171-172

adding to literary works, 268-270, 274-276 categorizing and classifying, 260, 261-262 production of, 260, 262-264 Southwell," 274 Space in movement, 283-284, 311 Special needs students composing and, 358 listeners, 198-199 movement and, 303, 322 playing instruments and, 272 singers, 86, 145-146 Spirituals, 177 Staff ledger lines, 55 in notation of pitch, 45-47, 55 Star-Spangled Banner, The" (Smith/Key), 115-116, 153 Staton, Merrill, 91 Steady beat; see Pulse Steffe, William, 64, 114 Steinbeck, John, 172 Stems, 19-20 Steps, 143 Stick notation, 11, 14-18 note names, 20 rhythm syllables and, 46 Stories; See Literary works "Stowey (How Far Is It to Bethlem?)," 368 Straight sound, 83 Strauss, Richard, 178 "Streets of Laredo, The," 365 Stringed instruments, 217, 224-229 Structured movement, 285-286, 303-310 Students with disabilities; see Special needs students Suo Gan,\* 32, 85 Susato, Tielman, 366, 367 Sutton-Smith, B., 82, 154n Sweet Pipes Recorder Book, The (Burakoff and Hettrick), 151, 183, 274, 324, 346-348, 364 "Sweet Polatoes," 364 "Sweetly Sings the Donkey," 241-242 "Swing Low, Sweet Chariot," 65, 172, 173, 362 Symbolic representation, 5 Syncopation, 25-26, 245-246 Tactus, 236 Tambourines, 222 Tambours, 222 Tan, Amy, 217 "Tanz," 32 Tanzen und Springen," 162-163, 237, 287 Teacher-administrator relations, 371-372 Teacher-parent relations, 371

Teacher-parent relations, 371 Teacher-student relations, 369–370 Teacher-teacher relations, 370 Temple blocks, 224 Tempo as musical element, 5 quick and changing, 143

Texture, 178-179 Theme and variations, 173-174, 176 Thinking skills, 189, 199-200 Third (interval), 149 "This Little Light of Mine," 89 "This Old Man," 252 "This Train," 60-61, 128 "Three Blind Mice," 127 Three Cool Kids (Emberley), 265 "Three Pirates," 137-138 Ti, hand sign for, 54 Tick-tock blocks, 221 Tiddas, 160 Tideo," 328 Ties, 22-23 "Til There Was You" (Willson), 12, 167-168 Timbre, 176-178, 385 defined, 176 as musical element, 5 Time in movement, 283-284, 311 "Tina Singu," 132-133 Tinga Layo," 91 "Tinker, Tailor," 49 Tokyo Dontaku, 290-291 "Tom Dooley," 29 Tonal memory, 84-85 Tone blocks, 221 Tone color, 5, 177 Top 40 syndrome, 192, 196 Transposing, 232, 233 Treble clef (G clef), 45, 46 Tremolo, 234 Triads, 336-338 major, 336-337 minor, 337-338 on piano and electronic keyboards, 234-235 on recorder, 181, 211 Triangles, 222 Trio." 17 Triple meter, 18, 236, 238 Triplets, 28, 331-332, 374 Try to Remember\* from The Fantasticks (Schmidt/Jones), 58-59, 237, 238, 287 Twinkle, Twinkle, Little Star," 87, 347 Two-Part Invention No. 13" (Bach), 179 "Tzena, Tzena" (Miron and Grossman/Parish), 124

Ternary (ABC) form, 159, 172-173

Unpitched instruments, 219–223 membranophones, 222–223 metal, 222 wood, 219–221

#### "Vamos a la mar," 249

exploring, 39

Van, Joan Gilbert, 90 Vibrato, 58, 83 Visual representation, of listening experiences, 193–195, 197 "Viva L'Amour," 131 Voice chest, 107 finding singing, 39–40 head, 107 operation of, 38–39 range of, 86–87, 106–107 speaking vs. singing, 38–40 straight, 83

\*Waltzing Matilda" (Cowan/Paterson), 61–62, 170–171 Ward, Samuel, 138 Watanabe, Fumiko, 291 \*Water Is Wide, The, \* 68, 363 \*We Are Little Candles, \* 141 \*We Shall Overcome, \* 113 \*We Wish You a Merry Christmas, \* 363 Weight in movement, 283–284, 311 West Music, 143 \*When I First Came to This Land" (Brand), 117 \*When Johnny Comes Marching Home Again,\* 175–176 \*When the Saints Go Marching In,\* 70, 128, 325 \*When the Train Comes Along,\* 296

Whips, 221 Whole language approach, 7, 257 with older children, 268–270

with younger children, 260-261, 264-266 Whole note, 21 Whole rest, 21 Whole song method, 124-126 Whole steps, 229-231 "Who's That Tapping at the Window?," 212 Willson, Meredith, 167-168 "Winter, ade," 183 "Winter Moon" (Hughes), 44 Wood sticks, 219 Woodblocks, 219 Wooden instruments pitched, 224 unpitched, 219-221 World music, 8 Writing music; see Creating music

Xylophones, 217, 224

### "You Are My Sunshine" (Mitchell/Davis), 228, 250–251

Younger children; see also Primary teaching scripts/lesson plans aesthetic experiences of, 4

#### Index 399

listening of, 192-195 final synthesis in, 195 variety in, 192, 195 visual representation in, 193-195 playing instruments with, 257, 260-266 categorizing and classifying sounds in, 260, 261-262 imagination in, 260-261 language arts and, 260-261, 264-266 production of sounds in, 260, 262-264 singing of, 86-106 characteristics, 82-83 favorite songs, 135-143 rote song method, 104-106 song literature, 87-104, 135-140 song selection and, 141-143 voice range, 86-87 "You're a Grand Old Flag" (Cohan), 62-63

"Zum gali, gali," 111, 226–227

## Robinson, Spano, and Hall

Rhapsody© Music Download Listening Chart	
Song Selections by Chapter	
Chapter 2:	
Some songs on this list do not appear in the chapter but are included for added examples of gent	as lforms
discussed.	esylorms
Twinkle Twinkle Links Charles 1. 1. 2.47	
Twinkle, Twinkle Little Star (melody) 17 America, The Beautiful (melody) 17	
Six Little Ducks (melody) 17	
Simple Gifts (melody) (Women's Choir-timbre example, too) 17	
Stand by Me (melody example) 17	
Unchained Melody (melody: homophonic) 17	
Somewhere Over the Rainbow (melody) 17	
Make New Friends (Harmony: round/canon) 23 Frere Jacques (Harmony: round/canon) 23	
Joyful, Joyful We Adore Thee (instrumental version) (Harmony: homophonic texture) 23	
America (My Country, 'Tis of Thee)	
(Harmony: homophonic texture—melody supported by harmony) 23	
Mary Had a Baby (call and response) 23	
If We Ever Needed the Lord Before (harmony) 23	
My Lovin' (harmony) 23	
Follow the Drinkin' Gourd* (Judy Cook) (melody—monodic style,only one sound; theme) 28 Prelude in c minor, Chopin (homophonic and thick texture) 28	3
Agnus Dei, Samuel Barber, (polyphonic texture; choral texture) 28	
Adagio for Strings, Samuel Barber. Original composition on which the previous is based 28	
<i>Empire State</i> (monophonic and homophonic textures) 28	
Can You Feel It? (monophonic and homophonic textures; AB form) 28	
Geographical Fugue for Speech Choir (Texture) 28	
"Banquet Fugue" from The Reluctant Dragon (fugue for choir) 28	
Follow the Drinking Gourd (Texture) 28	
Hickory, Dickory, Dock (rhythmic chant) 31 Baa, Baa Black Sheep (rhythmic chant) 31	
Five Little Monkeys (rhythmic chant) 33	
Rockin' Robin (rhythm—underlying pulse) 33	
"Fossils" from Carnival of the Animals (rhythm) 33	
Wee Willie Winkie (rhythmic chant) 34	
Peas Porridge Hot (rhythmic chant) 34	
Miss Mary Mack (Kidzup) (A form: lyrics vary from text's) 39 Miss Mary Mack (Music for Little Bearly Chain) (alternate version acho recevers) 20	
Miss Mary Mack (Music for Little People Choir) (alternate version echo-response) 39 Hound Dog (A form; harmony: twelve-bar blues) 39	
The Prayer, Charlotte Church (A form) 39, 56	
Let's Get It Started (AB form) 40	
Smooth (Santana) (AB form) 40	
Thriller, Michael Jackson (AB form) 40, 56	
Polly Wolly Doodle (verse-refrain) 40 (Verse We Cold asked as (verse refrain) 40	
(Here We Go) Looby Loo (verse-refrain) 40 Git (Get) on Board (verse-refrain) 40	
Candle in the Wind (verse-refrain) 40	
Down By the Bay (lyrics on Rhapsody vary from text's; echo-response) 41	
Che Che Kule (echo-response) 41	
<i>I Am a Pizza</i> (echo-response) 41	

Zulu Carol (echo-response) 41 I Am A Bubble (echo-response) 41 Funga Alafia (call-response) 42 I Feel Good, James Brown (call-response) 42 Angels Watching Over Me (ABA form) 43 "Fossils" from the Carnival of the Animals (rondo form) 44 Eine Kleine Nachtmusik, IV Allegro, Mozart (rondo form) 44 Variations on Ah vous dirais je Maman, Mozart (Twinkle, Twinkle theme and variations) 44, 51 Variations on America, by Ives (theme and variations) 44 Follow the Drinkin' Gourd\* (Judy Cook) (melody, theme) 44 Follow the Drinkin' Gourd\* (Pete Seeger), (monophonic style and thick/full texture; variation 1) 44 Follow the Drinkin' Gourd\* (Linda Tillery), (men and women timbres; thin and thick textures) 44 Follow the Drinkin' Gourd\* (Wynton Marsalis) (instrumental texture & jazz genre; variation 3. \*These four Follow the Drinkin' Gourd examples can provide an example of Theme & Variations 44 Variations on "Simple Gifts" Appalachian Spring, Aaron Copland (theme and variations) 44 Viennese Musical Clock, by Z. Kodaly (rondo) 45 Unforgettable, Nat King Cole (timbre) 56, 201 What a Wonderful World, Louis Armstrong (timbe) 56, 120 You Know I'm No Good, Amy Winchouse (verse-refrain) 56 The Prayer, Charlotte Church (A form) 39, 56 Thriller, Michael Jackson (AB form) 40, 56 Nine to Five, Dolly Parton (timbre) 56 Peter and the Wolf, Prokofiev (orchestral work to teach instruments of the orchestra 58, 67, 127 Elephant from Carnival of the Animals (timbre) 58 Carnival of the Animals (suite for two pianos & orchestra; several movements) 58, 67, 126 Fanfare for the Common Man, Copland (brass and percussion instruments; expression/mood) 60, 67 Pink Panther, Mancini (thin texture; saxophone; expression/mood in music)60 "Hoedown" from Rodeo, by Copland (expression/mood in music) 60 Pictures at an Exhibition, M. Mussorsky (expression/mood; nationalism; orchestral colors)60, 67 Ionisation, Ed Gardvares 65 The Young Person's Guide to The Orchestra, B. Britten (sections of the orchestra) Several excerpts pertain to sections of the orchestra and particular instruments 67

### Chapter 3:

Several nursery rhymes have alternate versions of melodies and texts in Rhapsody. This is typical of all folk songs, folk tales, and nursery rhymes, where oral traditions often carry slight variations when passing down their stories and music.

We're Going on a Bear Hunt (chant with song; lyrics vary from text) 73 Medley of Children's Songs: Little Robin Redbreast / Docter Foster / Sally Go Round The Sun /Jack Be Nimble, Jack Be Quick /Early To Bed, Early To Rise (melodies vary from text's) 77 Peter, Peter Pumpkin Eater 76 Little Bo Peep 76 Come Sailing With Me 79 Oh, Watch the Stars 79 Sweet Potatoes (song with very easy descant) 79 Windy Old Weather (several verses are sung with this sea shanty) 79 Clementine (Oh, My Darling) 79 The Bamboo Flute (instrumental version) 79 Kum Ba Yah 79 Star Light, Star Bright 79 Three Blind Mice 79 Itsy, Bitsy Spider 90 Forget Me Nots, Patrice Rushen 90 Bolero, Maurice Ravel 90 "Mars" from The Planets, Gustav Holst 90 Day Tripper, The Beatles 90 Row, Row, Row Your Boat 92. Wee Willie Winkie 95 Hickory, Dickory, Dock! 98 "Spiral Galaxy" from Macrokosmos, George Crumb 102

Five Green & Speckled Frogs 118 Ten in the Bed 119 What a wonderful world, Louis Armstrong (timbe) 56, 120 Flight of the Bumblebee, N. Rimsky-Korsakov 127 The Four Seasons, A. Vivaldi 127 Danse Macabre, Camille Saint-Saëns 127 Sleigh Ride, Leroy Anderson 127 Symphony # 6 The Pastorale, Ludwig van Beethoven 127

### Dance Music

Jance Music	
LINE DANCES	
Boot Scootin' Boogie (country) 106	
Electric Slide (pop) 107	
Cupid Shuffle (R & B soul; hip-hop) 107	
Cha-Cha Slide (hip-hop) 107	
FOLK DANCES	
Square Dance and Music Calls (album with several dances) 10	6
East Africa and Folk Music (album)106	
European Folk Dances (album) 106	
BROADWAY/INTERPRETIVE	
The Lion King 106	
Les Miserables 106	
Cats 106	
West Side Story 106	
BALLET	
Swan Lake, P. Tchaikovsky 106	
The Nutcracker, P. Tchaikovsky 106	
Billy the Kid, A. Copland 106	
LATIN, RHYTHM & BLUES, HIP-HOP DANCE	
Ahora Quien, Marc Anthony (Latin-salsa) 107	
Ella Tiene Fuego, Celia Cruz (Latin-salsa) 107	
La Llave de mi Corazon, Latin Merengue Stars (merengue) 10	7

### Chapter 6:

William Tell Overture (final section), G. Rossini 191 Junkie Chase, Curtis Mayfield 194 Thriller, Michael Jackson 194 Best Friends from Madagascar 194 Un-Thinkable, Alicia Keys 194 The Real Slim Shady, Eminem 194

### Chapter 7:

Water Symphony, Mayumi (Ten movement work) 213 Unforgettable, Antonio De Lucena 205 Unforgettable, Golden Sax Orchestra 205 My Funny Valentine, Chris Botti 205 My Funny Valentine, Herbie Hancock, 205

### Chapter 8:

See Chapter 3 Dance selections for Rhapsody

### Chapter 10:

Ahrirang (two versions—soloist and choral) 259 Ma Vlast—The Moldau River, B. Smetana 259

### Anderson and Lawrence

			\$0	NGIN	IDEX		
1	Song Title	Grade Level	Кеу	Renge	Meter	Integrative Category	Rage
	Ahrirang	2-6	F <i>P</i>	C1-C2	3/4	Asia, Korea	60
	Aizu Lullaby (Aizu Komori Uta)	K-3	D	B-D2	4/4	Asia, Japan	252
	Al Citron	1-3	G	D1-B1	2/4	Mexico	43
	All Night, All Day	5-6	F	C1-D2	4/4	American spiritual	126
	America	1-6	G	F#1-E2	3/4	U.S. patriotism	151
	America the Beautiful	1-6	С	D1-E2	4/4	U.S.	40
	Auld Lang Syne	2-6	F	C1-D2	4/4	Scotland, New Year's	428
	Battle Hymn of the Republic	4-6	B⊧	D1-D2	4/4	U.S. history, Civil War	438
	Blessing Song (My Father's Song)	5	F	F1-D2	2/4	Native American, Apache	335
	Camptown Races	3-5	Б	₿1-Eb2	2/4	America, Horse racing	228
,	Casey Jones	4-6	B	B-D2	4/4	Railroad, Transportation	458
	Charlie Over the Ocean	K-2	G	D-B	6/8	Singing game, Echo song	84
	Chinese New Year	1-3	С	C1-C2	6/8	Asia, Chinese New Year	432
	Cielito Lindo	4-6	B⊧	C1-E2	3/4	Mexico	124, 268
	Cinco de Mayo	4-6	F	C1-D2	3/4	Mexico	442
	Circus Parade	3-5	С	C1-D2	4/4	Circus	402
	Clementine	1-3	G	D1-D2	3/4	Early American	162
	Colorful Boats	4-6	DP	D1-B1	2/4	Asia, China	314
	Columbia, the Gem of the Ocean	4-6	F	B-D2	4/4	Early American, Transportation	435
	Corre Nino (Run, Run Children)	1-3	G	D1-C2	2/4	Latin America	151
	Cuckoo, The	4-5	G	D1-D2	3/4	Europe, Austria	121
	De Colores	3-6	С	C1-C2	3/4	Mexico, Spanish	469
	Deck the Halls	3-6	D	D1-D2	4/4	Wales, Christmas	423
	Did You Ever See a Lassie?	K-4	F	C1-D2	3/4	Germany, Early American	118
	Down in the Valley	K-4	D	A-A1	3/4	Early American	163
	Dream a Dream	4-5	Bb	В⊮-Б⊦2	4/4	America, Creative movement	253
	Eency, Weency Spider	K-3	G	D1-D2	6/8	Action, Movement	237
	Elephant, The	1-3	С	C1-C2	4/4	Animals, Elephant	398
	Erie Canal	4-6	D/F			Early American, Transportation	453
	Farmer in the Dell, The	4-0 K-3	G P	C1-C2 G1-E2	2/2 6/8	England	165

			<b>S</b> 0	NG IN	IDEX		
On line	Song Title	Grade Level	Key	Range	Meter	Integrative Category	Page
	Firefly	3-5	Dm	C1-D2	4/4	Poetry and music, Creative experiences	295
	First of January, The (Uno de Enero)	4-6	С	C1-C2	6/8	Mexico, Spanish	468
r	Five Fat Turkeys	K-2	G	G1D2	2/4	Thanksgiving	415
	Five Green and Speckled Frogs	K-3	С	C1-D2	4/4	Nature, Math	47, 449
	Five Little Pumpkins	K-3	F	C1-D2	4/4	Halloween, Nature	28
	Follow the Drinkin' Gourd	4-6	Em	B-D2	2/2	American spiritual, Civil War, Underground Railroad, Astronomy	450
	Frère Jacques	K-3	G	D1-E2	4/4	France	123
r	Galway Piper	5-6	D	A-D2	4/4	Ireland	154
	Gatatumba	3-6	С	B-A1	2/4	Spain	404
	Go A Tin	1–3	Am	E1-A1	4/4	Taiwan, New Year	431
~	Go Down, Moses	2-6	Am	E1-E2	4/4	American spiritual	59
~	Go, Tell It on the Mountain	3-6	F	C1-D2	4/4	American spiritual	114
	God, Preserve Thy People	4-6	D	D1-D2	4/4	Russian hymn	225
	Going on a Picnic	K-2	F <b>P</b>	C1-C2	4/4	Summer, Outdoors	85
	Golden Bells	2-3	СP	C1-D2	4/4	China	147
	Good News	K-2	G	G1-B1	4/4	American spiritual	135
~	Hahvah Nahgeelah	4-6	Gm	B⊧-D2	4/4	Israel	266
	Hanukkah Is Here	K-1	Dm	D1-A1	4/4	Israel, Hanukkah	418
	Happy Birthday	K-6	G	D1-D2	3/4	Celebration	41
	Hello, There!	K-1	С	C1-B1	2/4	America	83
/	He's Got the Whole World in His Hands	2-4	D <b>P</b>	D1-B1	4/4	American spiritual	120, 164
	Hickory Dickory Dock	K-2	F	F1-D2	6/8	Early American, Nursery rhyme	51
	Hokey Pokey, The	K-2	G	D1-G1	4/4	America, Movement	392
1	Home on the Range	2-6	F	C1-C2	6/8	America West	56
	Hot Cross Buns	K-1	G	G1-B1	2/4	England	4
/	How Do You Do?	K-3	F	C1-C2	2/4	Germany	44
	I Like It Here	4-6	B⊧	B⊧-D2	2/2	U.S. patriotism	6
	I Made a Valentine	K-1	D	C1-B1	3/4	Valentine	43
	Wish   Were a Windmill	K-2	F	C1-C2	4/4	Movement	25
	I'd Like to Teach the World to Sing (In Perfect Harmony)	5-6	F	C1-C2		Movement	24

P = Pentatonic

		50	NGI	IDEX		and the second second
On Ine Song Thie	Giventie Lievel	Key	Nange	Meter	Integrative Category	Page
Roll On, Columbia	4-6	F	C1-C2	3/4	River, Geography	40
<ul> <li>Round and Round the Village</li> </ul>	K-3	F	C1-C2	2/2	United States, Movement	26
Row, Row, Row Your Boat	2-4	С	C1-C2	6/8	America	50, 6
Sakura	3-4	E <i>P</i>	B-C2	2/4	Japan	31
Salamanca Market	3-5	С	C1-C2	2/4	Australia	11
Samiotissa	4-6	G	D1-E2	7/8	Greece, Movement	32
<ul> <li>Shalom, Chaverim</li> </ul>	3-6	Em	B-E2	4/4	Israel	16
<ul> <li>Shenandoah</li> </ul>	4-6	D	A-D2	4/4	River, Geography, Transportation	40
<ul> <li>Shoemaker's Dance</li> </ul>	K-2	F	C1-C2	2/4	Denmark, Movement	25
<ul> <li>Simple Gifts</li> </ul>	4-5	F	C1-C2	2/4	Shaker	7
Six Little Ducks	K-1	F	C1-D2	4/4	Animals	40
Somebody Loves Me	K-2	С	C1-C2	4/4	Valentine, Friendship	43
<ul> <li>Song of the Volga Boatmen</li> </ul>	4-6	F#m Ph	D1-D2	4/4	Russia	32
Star-Spangled Banner, The	3-6	AL	A⊌-E⊌2	3/4	U.S. patriotism	5
Starlight, Starbright	K-1	Em	E1-A1	2/4	Chant	14
Steal Away	2-6	FP	F-D2	4/4	American spiritual	6
Sweet Betsy from Pike	2-4	С	C1-C2	3/4	American West	55, 14
Swing Low, Sweet Chariot	3-6	F	C1-D2	4/4	American spiritual	278, 34
There Are Many Flags	4-6	A۶	C1-C2	4/4	U.S. patriotism	46
There's a Fiesta	4-6	G	B-C2	3/4	Spain	32
This Land Is Your Land	3-6	F	C1-B61	С	U.S. history	28
This Old Man	K-1	F	F1-D2	2/4	Nursery rhyme	144, 15 27
Tideo	2-3	D	D1-D2	2/4	Singing game	10
Tina Singu	3-6	F	B⊧-C2	4/4	Africa, Lesotho	11
Tinga Layo	2-4	С	C1-C2	2/4	West Indies, Calypso	8
Tue, Tue	3-4	F P	F1-D2	4/4	Africa, Ghana	30
Turkey in the Straw	4-5	F	A-F2	4/4	American	40
Twelve Days of Christmas, The	3-6	F	C1-D2	4/4	England, Christmas	1
Twinkle, Twinkle, Little Star	K-1	С	C1-A1	2/4	Nursery rhyme	38
We Gather Together	4-6	С	C1-D2	3/4	Holland, Thanksgiving	41
We Shall Overcome	2-6		C1-D2	4/4	African-American, U.S. history	42

Ph = Phrygian P = Pentatonic

44

APPENDIX B Categorized Song List

Song	Grade Levels	Subject(s)	Standard(s)	Analyzed Text Reference(s)
Hickory Dickory Dock	K-1	Writing/Reading Social Studies	K.FL.PC.1a K.FL.PC.1b K.FL.PC.1c K.FL.PC.1e 1.FL.PA.2a-d K.FFL.PA.2a-e	2
America	1-4	Social Studies	1.SSP.01.16 1.SSP.01.25 2.SSP.02.28 2.SSP.02.32 4.SSP.04.20	3
Down in the Valley	K-4	Social Studies	SSP.01-06 (K-5) K.SS.AAH.20 1.SS.AAH.26 2.SS.AAH.29 4.SS.AAH.29 4.SS.AAH.21 4.SS.AAH.21 4.SS.AAH.25 4.SS.AAH.26 4.SS.P.27 4.SS.P.28 4.SS.AAH.30 4.SS.P.35 4.SS.P.39 5.SS.AAH.24	2
Follow the Drinkin' Gourd	4-6	Social Studies	SSP.01-06 (K-5) K.SS.AAH.20 1.SS.AAH.26 2.SS.AAH.29 2.SS.G.16 2.SS.G.17 2.SS.G.18 4.SS.AAH.19 4.SS.AAH.21 4.SS.AAH.21 4.SS.AAH.25 4.SS.AAH.26 4.SS.P.27 4.SS.P.28	2

			4.SS.AAH.30 4.SS.P.35 4.SS.P.20	
			4.SS.P.39 5.SS.AAH.24	
When Johnny Comes Marching Home	3-6	Social Studies	4.SS.P.32 4.SS.H.30	2
You're A Grand Old Flag	4-6	Social Studies	K.SS.P.16 4.SS.P.32 4.SS.H.30	2
Camptown Races	3-5	Reading/Writing	5.FL.F.5 5.RL.LID.2	2
Erie Canal	4-6	Social Studies	2.SS.G.16 2.SS.G.17 2.SS.G.18	2
The Farmer in the Dell	K-3	Social Studies	K.G.A.1	2
Home on the Range	2-6	Social Studies	3.SS.H.22 4.SS.G.22 4.SS.G.23 4.SS.G.24	2
Hot Cross Buns	K-1	Math	2.MD.C.8	2
Row Row Row Your Boat	K-5	Writing/Reading	K.FL.PC.1a K.FL.PC.1b K.FL.PC.1c K.FL.PC.1e 1.FL.PA.2a-d K.FFL.PA.2a-e 5.FL.F.5 5.RL.LID.2	2
The Star-Spangled Banner	3-6	Social Studies	2.SS.P.19 2.SS.H.17	2
Swing Low, Sweet Chariot	3-6	Social Studies	4.SS.H.34	2
Tina Singu	3-6	Social Studies	3.SS.WG.07 K.SS.C.01	2

r	1		1	
			K.SS.C.02 1.SS.C.01 1.SS.C.02 1.SS.C.03 2.SS.C.01 2.SS.C.03	
Tinga Layo	2-4	Social Studies	3.SS.WG.07 K.SS.C.01 K.SS.C.02 1.SS.C.01 1.SS.C.02 1.SS.C.03 2.SS.C.01 2.SS.C.03	2
We Shall Overcome	2-6	Social Studies	SSP.01-06 (K-5) K.SS.H.20 1.SS.H.26 2.SS.H.29 4.SS.AAH.19 4.SS.AAH.21 4.SS.AAH.25 4.SS.AAH.26 4.SS.P.27 4.SS.P.28 4.SS.AAH.30 4.SS.P.35 4.SS.P.39 5.SS.AAH.24	3
Arirang	2-6	Social Studies	3.SS.WG.07 K.SS.C.01 K.SS.C.02 1.SS.C.01 1.SS.C.02 1.SS.C.03 2.SS.C.01 2.SS.C.03	3
Six Little Ducks	K-1	Science Math	K.LS1.1 K.LS1.2 2.LS1.1 2.LS1.2 2.LS1.3 2.LS2.1	3

			2.LS2.2 3.LS2.1 K.CC.A.2 K.CC.A.3 K.CC.B.4a-c K.CC.B.5 K.CC.C.6 K.CC.C.7	
Five Green Speckled Frogs	K-3	Science Math	K.LS1.1 K.LS1.2 2.LS1.1 2.LS1.2 2.LS1.3 2.LS2.1 2.LS2.2 3.LS2.1 K.CC.A.2 K.CC.A.3 K.CC.B.4a-c K.CC.B.5 K.CC.C.6 K.CC.C.7	2
La Cucaracha	K-3	Science Social Studies	K.LS1.1 K.LS1.2 2.LS1.1 2.LS1.2 2.LS1.3 3.SS.WG.07	2
Miss Mary Mack	K-1	Social Studies	K.FL.PC.1a K.FL.PC.1b K.FL.PC.1c K.FL.PC.1e 1.FL.PA.2a-d K.FFL.PA.2a-e	2
Down By the Bay	K-55	Reading/Writing	K.FL.PC.1a K.FL.PC.1b K.FL.PC.1c K.FL.PC.1e 1.FL.PA.2a-d K.FFL.PA.2a-e 5.FL.F.5 5.RL.LID.2	2

Kum Ba Yah	1-4	Religion	1.SS.AAH.26 2.SS.AAH.29 4.SS.AAH.19 4.SS.AAH.21 4.SS.AAH.25 4.SS.AAH.26	2
Star Light, Star Bright	K-1	Science	1.ESS1.1 1.ESS1.2	2
Funga Alafia	K-3	Social Studies	3.SS.WG.07 K.SS.C.01 K.SS.C.02 1.SS.C.01 1.SS.C.02 1.SS.C.03 2.SS.C.01 2.SS.C.03	
All Night, All Day	1-4	Social Studies	1.SS.AAH.26 2.SS.AAH.29 4.SS.AAH.19 4.SS.AAH.21 4.SS.AAH.25 4.SS.AAH.26	2
Eency Weency Spider	K-3	Science	2.LS1.2 2.LS1.3 3.ESS2.1	2
Frere Jacques	K-3	Social Studies Foreign Language	3.SS.WG.07 K.SS.C.01 K.SS.C.02 1.SS.C.01 1.SS.C.02 1.SS.C.03 2.SS.C.01 2.SS.C.03	3
Der Fuggerin Tanz	K-3	Social Studies Foreign Language	3.SS.WG.07 K.SS.C.01 K.SS.C.02 1.SS.C.01 1.SS.C.02 1.SS.C.03 2.SS.C.01	2

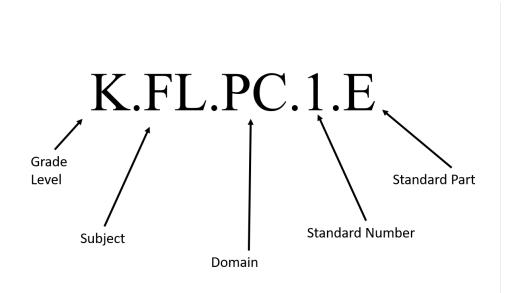
			2.SS.C.03	
Go Tell It on the Mountain	1-4	Social Studies	1.SS.AAH.26 2.SS.AAH.29 4.SS.AAH.19 4.SS.AAH.21 4.SS.AAH.25 4.SS.AAH.26	2
Go Down Moses	1-4	Social Studies	1.SS.AAH.26 2.SS.AAH.29 4.SS.AAH.19 4.SS.AAH.21 4.SS.AAH.25 4.SS.AAH.26	2
Good News	1-4	Social Studies	1.SS.AAH.26 2.SS.AAH.29 4.SS.AAH.19 4.SS.AAH.21 4.SS.AAH.25 4.SS.AAH.26	2
Hava Nagila	K-3	Social Studies	3.SS.WG.07 K.SS.C.01 K.SS.C.02 1.SS.C.01 1.SS.C.02 1.SS.C.03 2.SS.C.01 2.SS.C.03	2
Sakura	3-4	Social Studies	3.SS.WG.07 K.SS.C.01 K.SS.C.02 1.SS.C.01 1.SS.C.02 1.SS.C.03 2.SS.C.01 2.SS.C.03	2
Shalom Chaverim	3-6	Social Studies	3.SS.WG.07 K.SS.C.01 K.SS.C.02 1.SS.C.01 1.SS.C.02 1.SS.C.02 1.SS.C.03	2

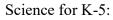
			2.SS.C.01	
			2.SS.C.03	
This Old Man	K-5	Reading/Writing	K.FL.PC.1a K.FL.PC.1b K.FL.PC.1c K.FL.PC.1e 1.FL.PA.2a-d K.FFL.PA.2a-e 5.FL.F.5 5.RL.LID.2	2
Hahvah Nahgeelah	4-6	Social Studies	3.SS.WG.07 K.SS.C.01 K.SS.C.02 1.SS.C.01 1.SS.C.02 1.SS.C.03 2.SS.C.01 2.SS.C.03	3
Zum Gali, Gali	4-6	Religion Social Studies	3.SS.WG.07 K.SS.C.01 K.SS.C.02 1.SS.C.01 1.SS.C.02 1.SS.C.03 2.SS.C.01 2.SS.C.03	2
Again	K-5	Reading/Writing	K.FL.PC.1a K.FL.PC.1b K.FL.PC.1c K.FL.PC.1e 1.FL.PA.2a-d K.FFL.PA.2a-e 5.FL.F.5 5.RL.LID.2	2
We Wish You a Merry Christmas	K	Social Studies	K.SS.H.02 K.SS.H.19	2
Tideo	2-3	Social Studies	3.SS.WG.07 K.SS.C.01 K.SS.C.02 1.SS.C.01 1.SS.C.02	2

			1.SS.C.03 2.SS.C.01 2.SS.C.03	
Twinkle Twinkle Little Star	5	Reading/Writing	5.FL.F.5 5.RL.LID.2	3
America the Beautiful	1-6	Social Studies	2.SS.G.16 2.SS.G.17 2.SS.G.18 4.SS.G.22 4.SS.G.23 4.SS.G.24	3
Simple Gifts	K-1	Social Studies	SSP.01-06 (K-5) K.SS.H.20 1.SS.H.26 2.SS.H.29 4.SS.H.19 4.SS.H.21 4.SS.H.25 4.SS.H.25 4.SS.H.26 4.SS.P.27 4.SS.P.28 4.SS.H.30 4.SS.P.35 4.SS.P.39 5.SS.H.24	3

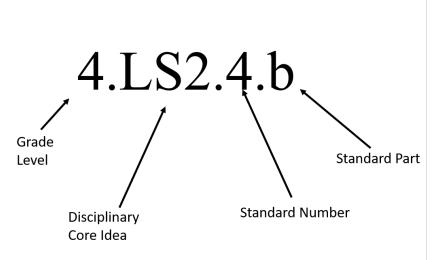
APPENDIX C Understanding TN State Standards Language Arts for K-5: Subject: Foundational Literacy (FL) or Language Arts Domains: Print Concepts (PC), Phonological Awareness (PA), Phonics and Word Recognition (PWR), Word Composition (WC), Fluency (F), Sentence Composition (SC), Vocabulary Acquisition (VA)

Example:





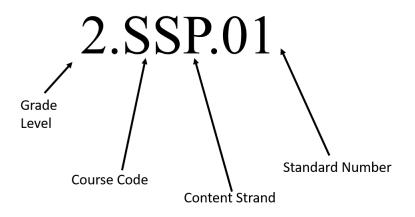
Disciplinary Core Ideas: Physical Science (PS), Earth and Space Science (ESS), Engineering Technology and Applications of Science (ETS), Life Science (LS) Example:



Social Studies:

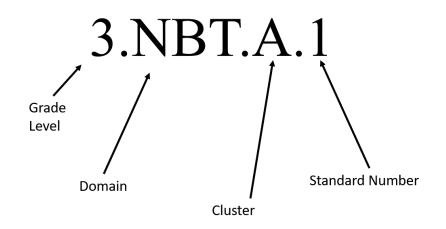
Course Codes: African American History (AAH), Ancient History (AH), Contemporary Issues (CI), Economics (E), United States Government and Civics (GC), Psychology (P), Sociology (S), Tennessee History (TN), United States History and Geography: Post-Reconstruction to the Present (US), World Geography (WG), World History and Geography the Industrial Revolution to the Contemporary World (W)

Content Strands: 65Culture (C), Economics (E), Geography (G), History (H), Politics/Government (P), Tennessee (T), and Tennessee Code Annotated (TCA) Example:



Math:

Domains: Counting and Cardinality (CC), Numbers and Operations in Base Ten (NBT), Number and Operations Fractions (NF), Operations and Algebraic Thinking (OA), Geometry (G), Measurement and Data (MD) Cluster (like standards): A, B, C, D. These changes depending on the grade level you are looking at. Example:



## **APPENDIX D**

Representative Integrated Lesson Plans

### **Richardson and Atterbury**

Lesson Plan 1 (353 - 355):

353 Creating Music with Children

### PRIMARY TEACHING SCRIPT: CREATING A STORY WITH ACCOMPANIMENT

### Step One: Story

Use the following prompts to have the class compose a story. Be sure to use only one prompt at a time. Put each any only after the class time. Put each prompts to have the class compose a story. Be sure to use only after the class has filled in the time. Put each prompt on a separate overhead transparency, which you show only after the class has filled in the blank. Read the prompt, then write in the response, then read the next prompt. Decide ahead of time how to choose children for responses. You may want to go down rows or alternate blue eyes and brown eyes or birthday months. Whatever you do, explain your procedure to the class before you begin constructing the story.

1	. Once upon a time there was a
	. (He/She/It) lived in a great, big
	. (He/She/It) had lots of, and liked to
4.	One day, as thewas playing in the, (he/she/it) saw a in the,
5.	"Oh, dear!" thought the "That is so, I'm sure it will!!!"
6.	The ran as fast as (he/she/it) could to the
	But it was too (His/Her/Its) heart was pounding as (he/she/it)
8.	Suddenly the sky looked and (he/she/it) heard birds
9.	Then a friendly old came out of the and said ""
10.	Now the felt much better. (He/She/It) ran back to and said, "I'll never again!"
11.	So (he/she/it) walked along home and
	THE END

### Step Two: Adding Appropriate Sounds

When complete, read the entire story through and let the children follow along by reading the overhead transparency. Now let's add some sounds that help to make the story more interesting. There are many ways to do this. We could add a different sound for each line, or we could only add a few sounds. We could add certain sounds to particular words, or we could only add sounds in between words. Let's begin by trying out some different sounds with the first line. We'll have to read it once more and suggest a few sounds to try. Ready? Using your predetermined method for choosing children to respond, take suggestions for each line or section and let the class add sounds that they feel enhance the meaning of the story. Try several suggestions per line or section and allow the group to discuss which sounds enhanced the meaning of the story for them. If you guide the discussion carefully, the focus will remain on the quality of the sound enhancement, rather than on whether they like a particular student's suggestion.

### Step Three: Recording and Evaluating the Performance

When they have added sounds to the entire story, have the class try performing the entire set of sounds as children read the different lines. Record the performance and play it back for them immediately. Then lead a discussion based on the following questions:

- 1. Which parts were particularly interesting to you? Why?
- 2. Which parts would you like to change? Suggest alternatives.

### 354 Chapter 12

- 3. What did you notice as you listened to each of the different children's voices while they read? Is there anything you'd like to suggest that would make the reading more effective?
- 4. How did the sounds that we used change the story for you? Did the sounds make the story feel different to you? Describe.
- 5. If we were to start over again and do this completely differently, what would you do this time?

Take suggestions and work with them, as time permits. Conclude by saying (if appropriate), That was fine work, children! You worked well together and you listened carefully to your own composition.

### PHOTOCOPY THIS PAGE

### PRIMARY LESSON PLAN: CREATING A STORY WITH ACCOMPANIMENT

Use Primary Teaching Script (p. 353) to fill in the lesson plan.

I. Learning Outcome or Objective:

Entry Ability:

Exit Ability:

- II. Lesson Evaluation Procedures:
- III. Materials:
- IV. Teaching Procedures:
  - A. Setting the Stage:
  - B. Developing the Lesson:

Step 1:

Transition statement/question:

Step 2:

Transition statement/question:

Step 3:

Transition statement/question:

Step 4:

Transition statement/question:

Step 5:

C. Concluding the Lesson:

### Lesson Plan 2 (312 - 315):

# INTEGRATING MOVEMENT AND MUSIC IN THE CURRICULUM

### TEACHING SCRIPT: LANGUAGE ARTS LESSON

Figure 10.11 "Quilla Bung". Story and Song

#### "Quilla Bung"

One day, a man and his wife had nothing to eat for dinner. So the man were out with his gun to see if he could shoot something. As he was going along he heard a song:

Laleelu come quilla, come quilla, Bung, bung, bung quilla bung.



He looked up, and what did he see? A whole flock of geese flying overhead, and they were all singing. The man licked his lips, lifted his gun, aimed, fired, and BANG! he shot one. But as it fell down from the sky, it sang:

Laleelu come quilla, come quilla, Bung, bung, bung quilla bung.

He took it home and gave it to his wife to cook. She laid it down, and began to pluck it. But every feather she plucked flew out of her hand and floated out the window. And all the while, the goose kept singing:

Laleelu come quilla, come quilla, Bung, bung, bung quilla bung.

Well, she finished at last, and she put the goose in the stove to cook it. But all the time it was cooking, she could hear in muffled tones from inside the stove:

Laleelu come quilla, come quilla, Bung, bung, bung quilla bung.

Anyway, they sat down to dinner, the husband and wife, and she put the goose on the table between them. And the man picked up the carving knife to carve it, but all the while it sang:

Laleelu come quilla, come quilla, Bung, bung, bung quilla bung.

And as he held up the carving fork ready to stick into the goose, there came a tremendous noise. In through the window flew the whole flock of geese, and they were all singing as loud as could be:

Laleelu come quilla, come quilla, Bung, bung, bung quilla bung. Then each one took out a feather, and stuck it into the goose, and then all together they lifted that goose right out of the dish. And up it flew and followed them, and round they went and out the window.

And the man and his wife sat there with empty plates and open mouths, and stared. But all they got for dinner that night was a song!

Laleelu come quilla, come quilla, Bung, bung, bung quilla bung. Laleelu come quilla, come quilla, Bung, bung, bung quilla bung. Laleelu come quilla, come quilla, Bung, bung, bung quilla bung. Laleelu come quilla . . . (Repeat, gradually fading.)

Today we're going to work on a traditional North American story called "Quilla Bung." (See figure 10.11.) Before we begin work on it, though, I'd like to teach you a little song that we'll need to know for this story to make sense. I'll sing it, and you listen. Teacher sings song once, then repeats it. This time, I'll sing it again, and when you are ready, join me. Teacher sings it again. That was a little tricky, wasn't it? Let's go over the words now, to make sure everyone has them. Teacher reads words from overhead projector while pointing to them so class will read along. Let's try the song again, now that we've got the words down. Teacher leads class in song. That was a lot clearer and easier to understand that time.

Now I'd like you to take a look at the story on your desk. Let's all read it together as different people read it aloud. Whenever we get to the song words, let's all sing the song instead of reading it. Who would like to volunteer to read the first section, up to the song? Teacher surveys the group and chooses one child with hand raised, and the reading begins. When the volunteer finishes the section, the teacher continues. I'll play the starting pitch on the tone bar and we'll sing the melody now. Teacher plays the D and class sings. Teacher then assigns volunteer readers for the rest of the story, and the lesson continues as readers alternate with the whole class singing the little melody to the end of the story. That was great for a first time through. Now I'd like us to add some movement to this story so that we can show each time something unusual happens with the goose or geese. Let's read through my list and see what it says. Teacher stor volunteers to read the listed items, and they read them as follows: (1) falling from the sky. (2) feathers flying up, (3) geese coming in the window, and (4) geese lifting up the cooked goose and all flying away together.

Let's experiment with some movements before we figure out what to do. What are some ways that we can show flight? Yes, I see everyone has the idea: you're all flapping your arms like birds. But what about other movements that also show flight? Teacher takes a few suggestions, ranging from delicate hand movements to fixed-wing bombers, each demonstrated by students. If we look back at my list, we've got four different activities that we'll need to portray in movement. I'd like us to work in four groups for the next few minutes, each group working on just one of the items. I'm going to assign each of you to a group with the letter name A, B, C, or D. I'll count you off now, so pay attention to your assigned letter. Teacher goes down the rows, assigning a letter to each student. The A group is in this corner, the B group in that corner, the C group is in the front of the room, and the D group can meet in the hallway, just outside our door. You've got about five minutes to get your suggestions out and get them ready to try out with the whole group. Be ready to show your group's favorite movements to the whole class when we come back in five minutes. Students move to groups as assigned and teacher circulates among them, watching and listening. After five minutes teacher continues: Time's up, class. When students have returned to their seats, teacher continues: Let's have group A show us their movements. Groups remain at their seats but demonstrate their movements as an ensemble in turn. When all groups have shown their movements, teacher continues: Now we have to make a decision about which of the movements from each group we'd like to use with our story. We'll do this by popular vote, which means that I'll ask each of you to vote for the four choices you feel best show the action of the geese. Teacher leads class through voting process. When decision is reached for all four categories, teacher continues: Now let's try out the movements we've chosen when they happen in the story. I'll need another group of volunteers to do the reading. Teacher makes assignments for new volunteers, then continues: I think we're ready to begin. The only thing I've forgotten to do is assign the title. Who is supposed to read the first section? A girl raises her hand and says, "I am." Would you read the title, too? She nods, and teacher thanks her.

#### 314 Chapter 10

Here we go! When the story is finished, teacher continues: That was a good first try, class. Everyone worked very hard to listen carefully, sing the little melody accurately each time, and remember the movements for each section. Now, if we were going to do it again, how could we make it a little better? Teacher takes suggestions, then works through all the components (reading, singing, and movements) to incorporate all the suggestions. You've all worked really well on this story today, class. When we come back to it tomorrow, we'll use your suggestions and see how we like our new, improved version. If we're happy with it, we'll invite Mrs. Salaman's first-grade class to come in so we can perform it for them. Now it's time for recess!

#### LESSON PLAN ACTIVITY

Use this form to help you derive the lesson plan for the "Quilla Bung" script you've just read.

Grade Level:

- I. Concept:
- II. Learning Outcome or Objective: Entry ability:

Exit ability:

- III. Lesson Evaluation Procedures:
- IV. Materials and Board/Space Preparation:
- V. Teaching Procedures:
  - A. Setting the Stage:
  - B. Developing the Lesson:
    - Step 1:

Transition statement:

Step 2:

Transition statement:

Step 3:

Transition statement:

Step 4:

Transition statement:

C. Concluding the Lesson:

## INTERMEDIATE TEACHING SCRIPT: INTEGRATING MOVEMENT AND MUSIC IN SIXTH-GRADE SOCIAL STUDIES

We've been studying two countries this spring, and we are getting closer to the time when we'l share what we've learned with your parents in our annual exhibitions. We have learned many things about both India and Japan. What are some of the ways in which these countries are similar? Take class contributions and list them on the board under the name of each country. Now let's change our thinking and try to remember what we've learned about how these countries are different. Take class contributions and list them on the board. If you do not get a contribution of contrasts in music, art, and folklore, bring up specific examples of such contrasts they have studied, such as haiku they have read and written.

#### Children Moving to Music 315

Later this week we are going to organize the lists we have just put on the board and decide how to let your parents know what you know. Some of the information is best shared in picture form, and we may want to make a big class mural. Today, we are going to learn something new from only one of these countries. Here is some music for you to listen to. Can you decide which country it comes from? Play "Tokyo Dontaku," track #31. Take responses from class.

#### The music is indeed from Japan, and there is a great set of movements that I want to teach you today that go with the music. I want you to listen to the music again and watch my arms as I move them play of the transfer of move them. Play CD track #31 again and model movements as follows:

Clap hands in front of chest (beats 1 and 2), sweep hands down and out to sides with palms down (beat 2) (beat 3), sweep hands up in front of chest (& of beat 3), clap hands in front of chest (beat 4). Part 2: Paddle, paddle, shade your eyes

Move both palms backward on left side as though paddling a boat (beat 1); repeat on right side (beat 2). Shade eyes with left palm at left ear and right arm extended in front, palm forward (beat 3), reverse hands (& of beat 3), reverse again (beat 4 &). Part 3: Make a tree and make a tree

Facing a bit right, touch fingertips with palms down about thigh level and arms rounded, then swoop arms up to touch fingertips above head with palms facing ceiling (beats 1 & 2 &). Repeat, facing a bit left (beats 3 & 4 &). Part 4: Brush your sleeve and brush your sleeve

With right arm bent and palm facing cheek, left hand brushes kimono sleeve below right elbow three (beats 1 & 2 &); repeat the three brushes with right hand below left elbow three times (beats 3

want us to try practicing the movements without the music first. I will do a movement and then you be my echo. We'll go through the entire set of motions this way. Model movements four beats at a time and have class echo movement.

Now I want you to watch one more time while I do the movements with the music, and then we'll try it together. Play music and model movements for class. It's time for everyone to try moving to this great piece of Japanese music. I want you to stand, and let's try it all together. Play music and continue to model movements. Repeat practicing movements alone if necessary and repeat moving with music, if necessary. You did a great job today, class. With a little more practice each day, we'll be able to share this music and movement with everyone soon.

......

Lesson Plan 1 (197-202):

💓 Music and Lang	guage Arts Lesson 📃	
Instrumental Fiction Grade Level: Third-Fi		
	MUSIC	ENGLISH/LANGUAGE ARTS
Music and Lang Instrumental Fiction Grade Level: Third-Fi STANDARDS OBJECTIVES	MUSIC NME Standards 6. Content Standard: Listening to, analyzing, and describing music 6a. Students identify simple music forms when presented aurally 6b. Students demonstrate perceptual skills by moving, by answering ques- tions about, and by describing aural examples of music of various styles representing diverse cultures 6c. Students use appropriate termi- nology in explaining music, music notation, music instruments and voices, and music performances	<ul> <li>IRA/NCTE Standards</li> <li>4 - Students adjust their use of spoken, written, and visual language (e.g., conventions, style, vo- cabulary) to communicate effectively with a vari- ety of audiences and for different purposes.</li> <li>5 - Students employ a wide range of strategies as they write and use different writing process ele- ments appropriately to communicate with differ- ent audiences for a variety of purposes.</li> <li>6 - Students apply knowledge of language struc- ture, language conventions (e.g., spelling and punctuation), media techniques, figurative lan- guage, and genre to create, critique, and discuss print and nonprint texts.</li> <li>8 - Students use a variety of technological and information resources (e.g., libraries, databases, computer networks, video) to gather and synthe- size information and to create and communicate knowledge.</li> <li>11 - Students participate as knowledgeable, re- flective, creative, and critical members of a variety of literacy communities.</li> <li>12 - Students use spoken, written, and visual lan- guage to accomplish their own purposes (e.g., for learning, enjoyment, persuasion, and the ex-</li> </ul>
	<b>Objectives</b> 1. Use appropriate terminology in explaining music, music notation, music instruments and voices, and music performances	<ul> <li>change of information).</li> <li>Objectives <ol> <li>Listen to different music instrumentals and represent their thematic interpretations in writing and through images;</li> <li>Demonstrate their understanding of the elements of fiction and the genre of short story through dialogue and interactions with peers and in their compositions;</li> <li>Participate in a writing workshop to compose their own short stories based on the words, phrases, and images prompted by the instrumental music selections;</li> <li>Engage their composing processes in whole-class discussions, with "critical" partners, and during sharing time; and present and share their compositions of fictional short stories.</li> </ol> </li> </ul>

	I
Introduction	This investigation lesson explores the characteristics of sound, focusing on pitch, using musical instruments. Students will begin this activity by observing and comparing the vibrations and sounds from a tuning fork on a variety of surfaces. Their exploration will continue with examining the types of sounds and vibrations that they can create with both rubber bands and homemade drums. The students will be able to record their specific observations and then share them with their classmates, coming to a conclusion about sound and vibrations. Students will then be able to experience pitch differences by creating drums that exhibit four different pitches. As the groups work toward this challenge, they will be required to identify how to best meet the challenge. They will then share their results with their classmates and discuss findings that they made with respect to pitch and the tightness or tension found in their drums.
TIME FRAME	Estimated 60 to 90 minutes
MATERIALS	<ul> <li>Four instrumental music selections on CD or archived as music files (e.g., I-Tunes) Note about music selection: Teacher should select four selections that conjure distinctive emotions and/or feel- ings. For example, select instrumentals from different music genres and that repre- sent various music styles, including popular music. Here is a sample selection: <i>Junkie Chase</i> [Instrumental] by Curtis Mayfield <i>Vivaldi: Cello Concerto in C Minor</i> by Yo-Yo Ma; Ton Koopman <i>Thriller</i> [Instrumental] by Michael Jackson <i>Best Friends</i> [Instrumental] for "Madagascar" Movie Soundtrack</li> <li>CD player or computer with music player</li> <li>Students' Writer's Notebooks</li> <li>Elements of Fiction Planning Sheet</li> <li>Download free Story board templates</li> <li>Critical Partner Checklist</li> <li>Computers with Microsoft PowerPoint and printing capabilities</li> <li>Pencils and art supplies</li> <li>Assessment Rubric</li> </ul>
Procedure	<ol> <li>Prior to this lesson, students will have completed a unit on the elements of fiction. Reiterate the core elements of a fictional story- setting, characters and characterization, plot, point of view, and theme. To assess students' knowledge of these elements, read aloud a fictional storybook and ask students to identify these elements in the text.</li> <li>Introduce this creative writing activity by explaining to the students that they will now compose their own fictional stories and will draw on music as a prewriting activity.</li> </ol>
	3. Ask students to think about the way that music can make people feel. Ask them to think of songs that makes them feel happy, sad, inspired, and scared.
	4. Talk with the students about how music can inspire dreams and imagination. Play an in- strumental music selection (one different from the four that will be utilized later in the les- son). While the students listen to the selection, ask them to jot down words or phrases or draw images that they think about or visualize in their Writer's Notebooks. Also, model for students how you would write a few words or draw images in response to the music.

- 5. After the selection, provide time for students to share some of their written and illustrated responses. Also share your responses.
- 6. Explain to the students that they are going to engage in a creative writing activity that will use instrumental music as a prompt for developing fictional short stories. Tell them that they will listen to four different instrumentals. While listening to each instrumental composition, students will jot down words and phrases or draw images that represent their visualizations or interpretations of each piece.
- 7. Play each music selection and give the students time to write words and phrases and draw images in their Writer's Notebooks.
- 8. Have students review the words, phrases, and images in their notebooks and generate ideas for their stories. Their stories must incorporate each of these ideas in some way (albeit big or small).
- 9. Students should then complete the Elements of Fiction Handout to organize their ideas. Model for the students how you would complete the handout.
- 10. Then have students expand on these organization charts to expand their stories, thinking about order of events in the plot, dialogue between characters, and the use of illustration via the storyboard charts. Model for the students how you would complete the storyboard sheet.
- 11. Give students time to begin to draft fuller stories. Continually remind them of the elements each story should incorporate. Some students will want to compose their first drafts in their Writer's Notebooks while others may be ready to compose the first draft on the computer. If feasible and possible, give students the option.
- 12. During the writing time, play each of the instrumentals again to encourage students' thinking and creativity.
- 13. After each student has developed an initial draft, pair them with their critical partners to begin to think about how they might revise and enhance the piece. Students should read each other's draft and use the Critical Partners Checklist as a basis for their peer revision process. Circulate around the room while students are working to be sure they are on task and to help those who are struggling.
- 14. Each student should take the feedback provided by their critical partner and begin to revise their story.
- 15. Have all students compose the next iteration of their stories on the computer. Students should use PowerPoint to write the storyline of their short fiction and insert graphic images as illustrations.
- 16. End the session by having the students present their stories, as PowerPoint presentations, to the rest of the class. If possible, invite school personnel, teachers, students, and/or parents for the presentation of stories.

ASSESSMENT • To assess student learning throughout the lesson, the teacher should informally observe students' efforts with their writing and offer suggestions that can help students take risks in their writing. To formally evaluate students' stories, teacher should develop a writing rubric. The rubric should include aspects of planning, editing, and final presentation. Examples of planning and peer editing follow.

Elements of Fiction Planning Sheet		
Story Title:		
Setting		
Characters		
Plot		
Theme		

CRITICAL PARTNERS REVISION CHECKLIST FOR FICTION STORY STUDENT'S NAMEEVALUATOR'S NAME
✓ Is the setting clearly described with vivid details and imagery?
✓ Do you understand the plot? Does it progress in a logical order? Was there an excitement build up leading to the climax?
✓ Did you get to know the characters? Do you know what they look like? How they feel? What they think?
$\checkmark$ Is there a "moral" to the story?
Feedback for the Writer:
What worked?
What changes might enhance the story?

### Student Peer-Assessment Rubric

#### CHAPTER OVERVIEW

#### THOUGHT PROVOKING QUESTIONS.

- 1. What is the definition of literacy?
- 2. What are three basic functions shared between music and reading?
- 3. List and define the early language development skills?
- 4. Define the sociocultural learning perspective regards to literacy instruction.
- 5. Construct a lesson that teaches music and language literacy to first grade .

#### END OF CHAPTER ACTIVITIES AND ASSIGNMENTS.

- Listen to a piece of music with a particular form (theme and variations, rondo, etc.). Identify a story or fable that shares the same form. (e.g. rondo—Three Little Pigs, theme and variations— Cinderella)
- 2. Add sound effects to a story, using instruments. Options: Determine sounds words that can be represented by a particular instrument (e.g. crash—cymbals). Create the backgrounds sounds as determined by illustrations (e.g. illustration of a busy street or the wind blowing through a dark forest). Use instruments to represent a character or the mood of the scene. Now read-aloud the story with student readers and student sound effects performers. Develop an assessment rubric for the performance of the story for all components.
- 3. Dramatize lyrics of a song or story through movement only.
- 4. Listen to musical pieces based on children's literature. Create a listening map that illustrates the sequence of the story as given by the music.
- 5. Listen to a tone poem or musical piece that portrays a story or scene. Retell the story using the worksheet provided. (pg. 53, 54).

# Music and Mathematics Lesson

Number Rectangles Grade Level: Third-Fourth

Grade Level: Third-Fourth		
	MUSIC	MATHEMATICS
Standards	NME Standards 2. Performing on instruments, alone and with others, a varied repertoire of music Students perform easy rhyth- mic, melodic, and choral patterns accu- rately and independently on rhythmic, melodic, and harmonic classroom in- struments. <b>5. Reading and notating music</b> Students read whole, half, dot- ted half, quarter, and eighth notes and rests in 2/4, 3/4, and 4/4 meter signa- tures. Students identify symbols and traditional terms referring to dynamics, tempo, and articulation and interpret them correctly when performing.	<ul> <li>NCTM Curricular Focal Points</li> <li>Grade 3: Developing understandings of multiplication and division and strategies for basic multiplication facts and related division facts.</li> <li>Grade 3: Describing and analyzing properties of two-dimensional shapes.</li> <li>Grade 4: Developing quick recall of multiplication facts and related division facts and fluency with whole number multiplication.</li> <li>Grade 4: Developing an understanding of area and determining the areas of two-dimensional shapes.</li> <li>NCTM Process Standards</li> <li>Connections</li> <li>Representation</li> </ul>
Objectives	<ol> <li>Combine eighth notes in several combinations of 2/4, 3/4, and 4/4 time.</li> <li>Manipulate and combine 12 eighth notes into measures, and will realize that not all eighth notes will be used in particular simple time signatures.</li> <li>Perform their rhythms on classroom instruments.</li> </ol>	<ol> <li>Apply multiplication skills in finding all possible rectangular combinations for a given number;</li> <li>Understand the area model of multiplication;</li> <li>Analyze properties of numbers;</li> <li>Organize results and describe patterns in the results.</li> </ol>

INTRODUCTION	Students will be prompted to represent various numbers as rectangular arrays of square tiles. As they record their data for various numbers (e.g., they record all possible rectangles for any given number), they will be prompted to investigate and characterize various "families" of numbers based on their rectangular representations.
Grade	3-4
TIME FRAME	60–75 minutes
Materials	Square tiles (laminated, 3" x 3" for music activity, enough for half of students in the class). Document Camera/ELMO; if not available create laminated squares and Velcro to front board. Worksheet/Table for Students to Record Results and Prompting Questions for Analysis. Vis-à-vis© markers for students. Response sheets for writing rhythms (teacher can create template). Classroom hand-held percussion instruments.
Procedure	<ol> <li>Display 12 square tiles on the Document Camera/ELMO. Demonstrate to the class how a rectangle of length 6 and width 2 can be formed with the tiles:</li> </ol>
	<ol> <li>Ask for a volunteer to arrange the 12 squares into a rectangle with different dimensions. A student should be able to build the 1 x 12 or the 3 x 4 case. Ask for another volunteer to build a new rectangle that hasn't been seen yet. The third possibility should emerge. Ask the class if there are any more possibilities. Students should be prompted to explain why there are only three possible arrangements (1 x 12, 2 x 6 and 3 x 4).</li> <li>Inform the class that they will be building and investigating rectangular arrangements of many numbers. Arrange students in groups of three or four, provide each group with a generous amount of square tiles, and provide them with a recording sheet arranged in columns such as:</li> </ol>
	Number       Possible Rectangular Arrangements         2                 3                 4                 .                 .                 .                 25
	<ol> <li>As groups are working, circulate the room and question students about their results. Ask questions such as, "Are you sure you've found all possible rectangles for that number? How do you know?" It is important to ask this type of question even when students are "correct" so they can practice explaining their thinking.</li> <li>When groups come close to completing their table, provide a handout with prompts: "A family is a group of numbers with something in common. Do any of your numbers belong to a family based on their rectangular arrangements? Describe what makes the family members similar." "Some numbers have an even number of rectangular arrangements, while others have an odd number of arrangements. Did you notice anything special about the groups with an even number of arrangements?" [If appro- priate for your students, these prompts can be converted into a whole class discus- sion rather than a writing exercise.]</li> </ol>

	<ol> <li>Gather student tables and prompt responses.</li> <li>Taking the same rectangular visual set-up as above, create enough sets of cardboard square tiles (3" x 3") of the rectangle to divide class into groups of paired students. The tiles should be laminated, and distribute with each set, an erasable Vis-à-vis © colored marker. Finally give the students a blank sheet of paper for writing down responses from the activities that follow.</li> <li>Each group will reconstruct the rectangle in its visual form (6 squares long x 2 squares high).</li> <li>Tell each student that each tile is an eighth note, and have them write in an eighth note with their markers in each tile.</li> <li>Each group will lock at the original arrangement of tiles and discover the time signature for each row of tiles (3/4 time).</li> <li>a. The teacher asks, "How many eighth notes do we have in each row?" (6)</li> <li>b. "Which time signature from up on the board do these two rows show: 2/4, 3/4, or 4/4?" (3/4 time).</li> <li>c. Teacher asys, "Each row is considered a measure. Two rows of 3/4 are the same as 2 measures." Teacher shows how this looks in traditional music notation. Students count and clap the rhythm together.</li> <li>d. Teacher asks, "With our tiles, we were able to create 2 measures of 3/4 time with no remaining tiles."</li> <li>f. Extend: "Now, using a tie, connect some of your eight notes together to create longer rhythms and write the rhythms on classroom instruments.</li> <li>Report with a set and 4/4 time. The students will notice that 2/4 will result in three measures of eighth notes (4 eighth notes premeasure). However, 4/4 time will result in the entire activity in 2/4 and 4/4 time. The students will notice that 2/4 will result in three measure of eighth notes will be forver (8 eighth notes make a measure, but 4 are left over).</li> <li>After each time signature, students write down their constructed responses on the response sheet, and then play the rhythms.</li></ol>
ASSESSMENT	<ul> <li>Some students may realize that they do not need to build the rectangles in order to list the possible arrangements (they can simply find all related multiplication facts); others will use the tiles throughout the activity and build rectangles. Make a note of how individual students approach this: this is one piece of evidence related to how flexibly the students think about multiplication.</li> <li>The teacher's room circulation and probing questions may also reveal insights into how students are thinking about multiplication, area, and rectangles (do students recognize that a square is a special rectangle, for example).</li> </ul>
	<ul> <li>The students' record of rectangular arrangements provides documentary evidence of their level of mastery of multiplication facts.</li> <li>The students' responses to the prompts will provide some evidence about the students' propensity for finding "big picture" patterns in a data set. Children of this age are unlikely to produce comprehensive conjectures, but there should be signs of abstraction in student thinking. For instance, students might notice that some numbers only have one rectangular arrangement while others have more than one. This insight can lead to future discussions about prime numbers.</li> </ul>

#### CHAPTER OVERVIEW

#### THOUGHT PROVOKING QUESTIONS.

- 1. Define and explain quantitative reasoning and spatial reasoning in mathematics. Provide a transfer to music.
- 2. What are the five process standards of mathematics? Explain each.
- 3. Explain in detail the mathematical thinking process. Provide an example of accomplishing each level in the classroom.
- 4. Provide an example of a productive task in mathematics.

END OF CHAPTER ACTIVITIES AND ASSIGNMENTS.

-

- 1. Create pictures from tangrams to illustrate important terms in a piece of music/lyrics.
- 2. Collect eight identical bottles and fill each with measured levels of water to produce the various pitches of a major scale. Calculate the differences between each bottle in ml, determine the volume changes and the percentages of difference between each bottle.
- 3. Measure the size of the instruments in each of the families of the orchestra (woodwind, brass, percussion, strings). Determine ratio differences among each instrument family. (e.g., The body length of the violin is 1/2 the size of the cello.)
- 4. Research the contributions of Pythagoras, Newton, Plato, and Aristotle to music and create a lesson that teaches a math and music concept based on one of these mathematicians.
- 5. Create a homemade rainstick. Utilize various materials (e.g., beans, rice, etc.) in different amounts and record the difference in sound production/volume.

#### Anderson and Lawrence

#### Lesson Plan 1 (381 - 384):

#### Lesson Plan: The Age of the American Revolution —

Grades: 3-6

The age of the American Revolution occurred more than two hundred years ago. At that time the American colonies were seeking freedom from British control. Growing frustration with the British eventually led to the writing of the Declaration of Independence in 1776, which in turn set the stage for the Revolutionary War. In this conflict the thirteen colonies were pitted against the forces of the British Empire. Freedom became a major theme of the period.

During the eighteenth century, the people and arts of ancient Greece and Rome became sources of inspiration for the revolutionary spirit that was under way not only in the American colonies but also in Europe. Leaders such as Napoleon Bonaparte looked to the past for models and found them in such men as Alexander the Great and Julius Caesar. Napoleon, for example, used the eagles of the Roman legions for insignia in the French army and ultimately was crowned with the laurel wreath, an ancient symbol of fame. In the visual arts, Greek and Roman architectural and sculptural ideals greatly influenced innumerable artworks produced in the period.

#### NATIONAL STANDARDS

- 1. Singing, alone and with others, a varied repertoire of music
- 2. Listening to, analyzing, and describing music
- 3. Understanding relationships between music, the other arts, and disciplines outside the arts
- 4. Understanding music in relation to history and culture

#### **OBJECTIVES**

#### Students will:

- 1. Design a bulletin board that will include examples of the arts and personalities of the eighteenth century.
- 2. Identify examples of visual arts from the eighteenth and early nineteenth centuries and demonstrate an understanding of how they reflect the period.
- 3. Sing songs that center around themes and personalities related to freedom and independence.
- 4. Identify the classical qualities of the music of eighteenth-century composers.



Gilbert Stuart, George Washington

#### MATERIALS

- Pictures: George Washington, Thomas Jefferson, Benjamin Franklin, Wolfgang Amadeus Mozart, Franz Joseph Haydn; colonial Williamsburg; the British flag; Monticello; Trumbull, *The Declaration of Independence;* Greenough's sculpture *George Washington;* Houdon's sculptures of Franklin and Jefferson; Wedgewood pottery
- Recordings: Wolfgang Mozart, "Ah! Vous dirai-je, Maman," K. 265 (Deutsche-Grammophone, CD-429808); Leopold Mozart, *Toy Symphony,* first movement (Angel 35638)
- Handout: Listening guide for "Ah! Vous dirai-je, Maman" (grades 4–6—words; earlier grades—pictures)
- Melody bells

#### PROCEDURES

This lesson may need to extend over several days.

- 1. Make a bulletin board. Include pictures of some of the most outstanding personalities of the eighteenth century: George Washington, Thomas Jefferson, Benjamin Franklin, Wolfgang Amadeus Mozart, and Franz Joseph Haydn.
- Show several pictures or slides of colonial Williamsburg, and ask students to describe how the buildings are different from those built today. Ask if anyone has seen buildings like these.

Where? Are there any similar ones in your community? Show a picture of the British flag, which hung (and still hangs) over the capitol building, and ask students why this flag would be flying in Williamsburg (Britain ruled the American colonies until the American Revolution in the eighteenth century).

- 3. Draw the students into a brief discussion about events that happened in this country around the year 1775 (Declaration of Independence, Revolutionary War).
- 4. Look at the painting *The Declaration of Independence* by John Trumbull. Do the students recognize any of the figures (Benjamin Franklin, Thomas Jefferson, John Hancock)?
- 5. Read the first two paragraphs of the Declaration of Independence and identify the theme of the document (emphasis on freedom).

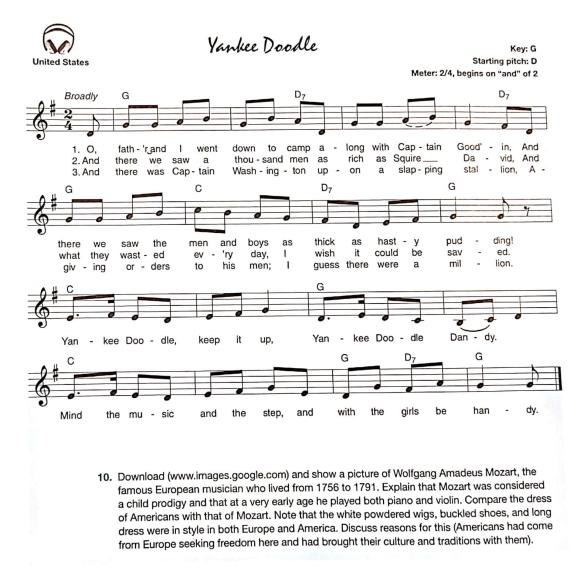



John Trumbull, The Declaration of Independence

- 6. The call for freedom in the Declaration of Independence rallied Americans in the thirteen colonies to go to war against the mighty British Empire. Have students sing the following song from the period to the tune of "America":
  - God save the thirteen states, Long rule the United States God save our states, Make us victorious, happy and glorious, No tyrants over us God save our states,
  - Have students sing "Yankee Doodle," one of the most famous melodies of the period. Notice the reference to Washington, who would become commander of the Continental armies.
  - 8. Download (www.images.google.com) and show the class pictures of Monticello, Thomas Jefferson's home near Charlottesville, Virginia. Ask students to identify the influences of

ancient Greek and Roman architecture: Greek columns (Doric), Roman dome over center of building, emphasis on symmetry and balance. Explain that the eighteenth century was called the classical period because of the attention to ideas drawn from classical Greece and Rome. Have students look for pictures of Greek and Roman architecture and place them on the bulletin board beside depictions of Monticello.

9. Download (www.images.google.com) and show students a picture of Horatio Greenough's sculpture of George Washington. Note that Greenough's *George Washington* is patterned after an ancient Roman figure holding a toga, a one-piece cloth worn by Roman citizens in public. In addition, put on the bulletin board pictures of Houdon's sculptures of Franklin and Jefferson and of Wedgewood pottery, much of which was modeled after Greek artifacts (urns, for example).





Monticello, Thomas Jefferson's home near Charlottesville, Virginia

 Download and listen to a recording of Mozart's piano composition "Ah! Vous dirai-je, Maman," K. 265, better known as Variations on "Twinkle, Twinkle, Little Star."
 a. Sing and play on melody bells the tune "Twinkle, Twinkle, Little Star."



b. Hand out copies of the following listening guide to each student (grades 4–6). Play the recording and have students follow the variations and circle each variation number. In each variation encourage students to listen first for the tune and then for ways in which the tune is varied. If time permits, discuss how repeating the "Twinkle, Twinkle" melody unifies the musical composition and how the variations provide contrast so that the piece will be more interesting. For earlier grades, have students make up movements for each variation.

Lesson Plan 2 (365 – 367):

Lesson Plan: Balance \_\_\_\_

Grades: 2-4

### NATIONAL STANDARDS

- 1. Singing, alone and with others, a varied repertoire of music
- 2. Composing and arranging music within specified guidelines
- 3. Understanding relationships between music, the other arts, and disciplines outside the arts

### OBJECTIVES

Students will:

- 1. Identify balance in music and in the visual and literary arts.
- 2. Create artworks that illustrate the concept of balance.

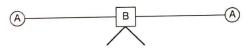
### MATERIALS

- · Geometric figures (square, circle)
- Red construction paper
- Rhythm pattern chart
- Nursery rhyme: "The Goblin"
- Pictures: Taj Mahal; da Vinci, The Last Supper

### PROCEDURES

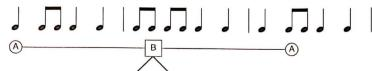
1. Have students balance on one foot, as an ice skater might do, with arms extended in a "swan" position.

2. Have students cut out geometrical figures (square and circle, for example) and place them on a bulletin board so that the square represents a fulcrum and the two circles represent equal weights on each end:



Experiences with Music and Other Arts 365

3. Place the following rhythm pattern on the board. Clap the pattern with the class. Ask students to discover balance in the rhythm pattern:



4. Have students read the nursery rhyme "The Goblin" and discover balance (opening words are repeated at end to make an ABA design); compare this structure to the ABA rhythm pattern.

The Goblin<sup>8</sup>

- A goblin lives in our house, in our house, in our house,
- A goblin lives in our house all the year round.
- He bumps
- And he jumps
- And he thumps
- And he stumps.
- He knocks
- And he rocks
- And he rattles at the locks.
- A goblin lives in our house, in our house, in our house,
- A goblin lives in our house all the year round.
- 5. Download (www.images.google.com) and show students a picture of the Taj Mahal in Agra, India. Ask them to identify how balance is achieved in this structure.
  - Dome area in center has equal portions of the building on either side.
  - Two minarets are on either side of the building.
  - Large ogive-shaped doorway and window opening in the center are flanked by smaller ogive-shaped window openings on either side.



Taj Mahal (Agra, India)

<sup>\*</sup> From Sugar and Spice, edited by Rose Ryleman. Reprinted by permission of Random House, Inc.

- 6. Download (www.images.google.com) and show students a copy of *The Last Supper* by Leonardo da Vinci. Ask them to identify how balance is achieved in this painting.
  - Jesus is in the center, with six apostles on either side.
  - Large window behind Jesus has two small windows, one on each side.
  - Wall area behind apostles has equal sides of wall on left and right.
  - Table in front of apostles has a center area with equally proportioned sections on either side.
- 7. Sing "We Wish You a Merry Christmas" (p. 68). Ask students if they hear the same melody in several places in the song (first eight measures and last eight measures). Cut out different geometrical shapes in several colors of construction paper. Place an *A* on two pieces of paper that have the same shape and color, and a *B* on a piece of paper that has a contrasting shape and color. Have students place the construction-paper diagrams on a board to indicate the form of the piece.

,



#### ASSESSMENT

- 1. Ask students to identify techniques used by poets, visual artists, and composers to balance their works of art. Find other songs that show balance.
- 2. Create a musical composition, poem, or work of visual art that shows balance.